



HOMELESS COUNT REPORT





TABLE OF CONTENTS

E	Executive Summary 3
U	Jnsheltered Persons 8
В	Background Information16
U	Insheltered County and Survey Methodology19
L	Jnsheltered Subpopulation Summaries21
	Next Steps: Implementing Recommendations o End Homelessness
	Appendix A: Findings for Each City Concerning Unsheltered Adults
	Appendix B: Sheltered Report for all Emergency Shelter, Safe Haven and Transitional Housing Programs67
А	Appendix C: Housing Inventory Chart74
А	Acknowledgements84



EXECUTIVE SUMMARY

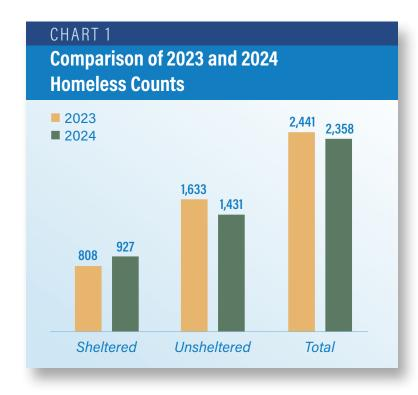
There were 2,358 adults and children who were counted as homeless during the point-in-time count as noted in the chart below. This number represents a decrease of 83 persons or -3.4% when compared to the 2,441 persons who were counted as homeless in 2023.

The total number of persons counted as homeless has decreased from the prior year:

- The total number of persons counted as sheltered increased from 808 in 2023 to 927 in 2024, which represents an increase of 119 persons or 14.7%.
- The total number of persons counted as unsheltered decreased from 1,633 in 2023 to 1,431 in 2024, which represents a decrease of 202 persons or 12,4%.

Regarding sheltered homelessness, the U.S. Department of Housing and Urban Development (HUD) states that

 CoCs must count all individuals or families who meet the criteria in paragraph (1)(ii) of the homeless definition in 24 CFR 578.3. This includes individuals and families



"living in a supervised publicly or privately operated shelter designated to provide temporary living arrangements (including congregate shelters, transitional housing, and hotels and motels paid for by charitable organizations or by federal, state, or local government programs for low-income individuals)"

on the night designated for the count. This includes individuals residing in Safe Haven projects.

Regarding unsheltered homelessness, HUD states that:

• CoCs must count all individuals or families who meet the criteria in paragraph (1)(i) of the homeless definition in 24 CFR 578.3. This includes individuals and families "with a primary nighttime residence that is a public or private place not designed for or ordinarily used as a regular sleeping accommodation for human beings, including a car, park, abandoned building, bus or train station, airport, or camping ground" on the night designated for the count. Rapid Re-Housing (RRH) assisted households who are still unsheltered on the night of the count (e.g., staying in an encampment and being assisted by an RRH project to obtain housing) must be included as part of the unsheltered count.

EXECUTIVE SUMMARY

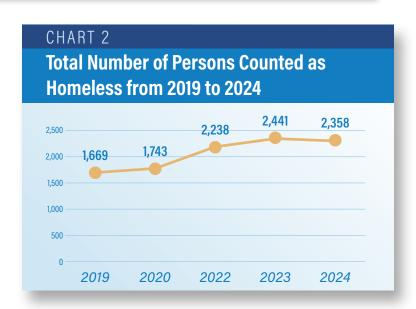
Ventura County first conducted a homeless count and subpopulation survey in 2007 as listed in Table 1. The following table compares the homeless counts since 2007. However, the homeless count and survey has been conducted every year beginning in 2009 except in 2021 (see note below).

TABLE 1. Ventura County Homeless Counts from 2007 – 2024.

YEAR	TOTAL # OF HOMELESS PERSONS	% OF INCREASE OR DECREASE FROM PREVIOUS YEAR
2007	1,961	-
2009	2,193	+12
2010	1,815	-17
2011	1,872	+3
2012	1,936	+3
2013	1,774	-8
2014	1,449	-18
2015	1,417	-2
2016	1,271	-10
2017	1,152	-9
2018	1,299	+12.8
2019	1,669	+28.5
2020	1,743	+4.4
2021	*	*
2022	2,238	+25.2
2023	2,441	+9.1
2024	2,358	-3.4

^{*}The Ventura County CoC received an exception from HUD not to conduct an unsheltered count because of pandemic related reasons.

Chart 2 shows that the number of persons counted as homeless has increased significantly between 2019 and 2024. The number of persons counted as homeless in 2019 was 1,669 and 2,358 persons in 2024, which represents an increase of 689 persons or 41.3%.



EXECUTIVE SUMMARY

The next table provides the number of homeless persons counted since 2007 by cities and unincorporated area. A count was not conducted in 2008 and an exception was granted by HUD not to conduct an unsheltered count in 2021 due to the COVID-19 pandemic.

TABLE 2. Comparison of the total number of unsheltered and sheltered persons counted since 2007 by cities and unincorporated area

YEAR	CAMARILLO	FILLMORE	MOORPARK	OJAI	OXNARD
2007	10	5	13	82	671
2009	13	4	7	60	679
2010	15	5	1	52	520
2011	29	10	7	40	638
2012	30	16	5	41	522
2013	27	13	9	43	645
2014	38	6	15	62	379*
2015	35	7	7	40	603
2016	24	6	4	29	584
2017	27	0	7	19	461
2018	49	2	3	31	335
2019	33	10	2	47	548
2020	30	10	0	49	567
2021	**	**	**	**	**
2022	49	8	0	38	793
2023	78	5	3	44	838
2024	89	13	5	58	752

^{*}This number was artificially low due to an unresolved reporting discrepancy and the winter warming shelter being located in Ventura.



^{**}An unsheltered count was not conducted because of pandemic related reasons.

TAD		(continued)
IAD	LE 2.	(COHUHUCU)

YEAR	PORT HUENEME	SANTA PAULA	SIMI VALLEY	THOUSAND OAKS	VENTURA	COUNTYWIDE
2007	9	97	163	81	588	242
2009	1	91	303	147	623	265
2010	9	54	229	106	601	223
2011	6	50	226	87	570	209
2012	12	60	284	90	701	175
2013	17	34	211	121	519	135
2014	13	31	194	130	495	86
2015	22	20	202	83	334	64
2016	7	56	99	104	300	58
2017	18	35	105	102	301	77
2018	19	44	143	80	516	77
2019	30	106	121	103	555	114
2020	19	95	162	152	531	128
2021	**	**	**	**	**	**
2022	30	115	141	210	713	109
2023	14	121	150	128	644	416***
2024	44	137	160	178	536	386***

^{**}An unsheltered count was not conducted because of pandemic related reasons.

Table 3 provides a breakdown of the 2024 homeless count by sheltered and unsheltered persons for each jurisdiction. Among cities, Oxnard had the largest number of unsheltered persons (433) and the largest number of sheltered persons (319). The City of Ventura had the second largest number of unsheltered (316) and sheltered persons (220). Project Roomkey non-congregate shelters are counted in the Countywide data, as persons are served from various cities.

The decrease in the total number of people counted as homeless in the cities of Oxnard and Ventura from 2023 to 2024 was attributed to a lower observation rate for unsheltered surveys, as noted in charts 5 and 6 below, as well as the utilization of Emergency Housing Vouchers from HUD for more permanent housing placements this past year. The observation rate in 2023 was 57.8% and this resulted in a significant number of observation surveys which could not be deduplicated. The observation rate in 2024 dropped to 34% which allowed for a greater number of full surveys to be reviewed for deduplication purposes.

^{***}Project Roomkey non-congregate shelters are counted in the Countywide data, as persons are served from various cities.

TABLE 3. Total Number of Sheltered and Unsheltered Adults and Children by Jurisdiction in 2024

JURISDICTION	SHELT SHELTER	SHELTERED SHELTER TRANSITIONAL HG		TOTAL
Camarillo	9	0	80	89
Fillmore	0	0	13	13
Moorpark	0	0	5	5
Ojai	4	0	54	58
Oxnard	291	28	433	752
Port Hueneme	0	0	44	44
Santa Paula	49	0	88	137
Simi Valley	11	0	149	160
Thousand Oaks	0	0	178	178
Ventura	101*	119	316	536
Countywide**	289	26	71	386
Total	754	173	1,431	2,358

^{*}Includes Safe Haven beds.

Table 4 compares the total number of unsheltered persons, sheltered persons and the total number of persons counted in 2024 to the same totals for 2023.

TABLE 4. 2023 - 2024 Comparison of Unsheltered and Sheltered Persons by Jurisdiction

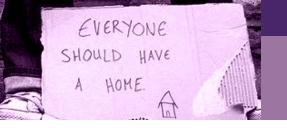
INCORPORATED AND UNINCORPORATED AREAS	TOTAL NUMBER OF UNSHELTERED PERSONS		TOTAL NUMBER OF SHELTERED PERSONS*			TOTAL NUMBER						
	2023	2024	Diffe	rence	2023	2024	Diffe	rence	2023	2024	Diffe	rence
	#	#	#	%	#	#	#	%	#	#	#	%
Camarillo	78	80	+2	+2.6	0	9	+9	**	78	89	+11	+14.1
Fillmore	5	13	+8	+160	0	0	0	0	5	13	+8	+160
Moorpark	3	5	+2	+66.7	0	0	0	0	3	5	+2	+66.7
Ojai	38	54	+16	+42.1	6	4	-2	-33.3	44	58	+14	+31.8
Oxnard	625	433	-192	-30.7	213	319	+106	+49.8	838	752	-86	-10.3
Port Hueneme	14	44	+30	**	0	0	0	0	14	44	+30	**
Santa Paula	75	88	+13	+17.3	46	49	+3	+6.5	121	137	+16	+13.2
Simi Valley	146	149	+3	+2.0	4	11	+7	+175	150	160	+10	+6.7
Thousand Oaks	128	178	+50	+39	0	0	0	0	128	178	+50	+39.1
Ventura	452	316	-136	-30.1	192	220	+28	+14.6	644	536	-108	-16.8
Countywide**	69	71	+2	+2.9	347	315	-32	-9.2	416	386	-30	-7.2
Total	1,633	1,431	-202	-12.4	808	927	+119	+14.7	2,441	2,358	-83	-3.4

^{*}Sheltered persons include emergency shelters, transitional housing, and safe havens (Note: only Ventura has a safe haven).

^{**}Domestic Violence (DV) Shelter locations are not disclosed and thus are reported here. Project Roomkey non-congregate shelters are counted in the Countywide data, as persons are served from various cities.

^{**}percentages are only provided for differences that were 200% or less.

^{***}Includes Survivors of Domestic Violence (DV) programs.



of the 2,358 persons counted in 2024, 1,431 or 60.7% were unsheltered, which is defined by the U.S. Department of Housing and Urban Development (HUD) as

"An individual or family who lacks a fixed, regular, and adequate nighttime residence, meaning: (i) An individual or family with a primary nighttime residence that is a public or private place not designed for or ordinarily used as a regular sleeping accommodation for human beings."

Of the 1,431 unsheltered persons, 1,412 were adults and 19 were accompanied children under age 18.

Of the 11 jurisdictions, four include families with children under age 18. The cities of

- Simi Valley includes one family with three children;
- Oxnard includes three families with seven children consisting of one family with two children, one family with four children, and one family with one child;
- Ventura includes two families with two children consisting of two families with one child;
- **Thousand Oaks** includes two families with 4 children consisting of one family with three children and one family with one child.
- Unincorporated/County includes two families with 3 children consisting of one family with two children, and one family with one child

Of the ten families, five families were two adult households. Four families had two adults and one child and one family had two adults and three children. Three families were three adult households. Two families had three adults and two children and one family had three adults and four children. One family had five adults and one child. The last family had one adult and three children.

2024 COUNT

2,358 persons counted

(60.7%) unsheltered

1,412

accompanied children under age 18

Surveyed vs Observation

The goal was to survey, meaning to interview, as many adults who were counted about themselves and any children who were living unsheltered with them. Survey questions focused on requirements from HUD and local information desired by the Ventura County Continuum of Care (CoC). The number and percentage of adults surveyed is noted in Table 5.

HUD requires CoCs to report the number of various subpopulations that include chronically homeless individuals and families, persons with serious mental illness, substance use disorders, AIDS or an HIV-related illness, and veterans. The CoC desired local information included a focus on chronic health condition, first time homelessness, foster youth, income, and involvement with the justice system.

Counters surveyed 933 adults that answered questions about themselves and the 17 children living unsheltered with them. Thus, survey information was collected for 950 persons. The survey included questions about gender, age, race, ethnicity, and length of time homeless for adults and children. Other

questions about disability, health, mental health, substance use, income, and veteran status pertained only to adults.

Persons were observed and not surveyed if volunteer counters felt unsafe or an unsheltered person was sleeping. Volunteers were asked to count the person by recording an estimate of the individual's gender, age, race, and ethnicity. Of the 481 persons observed, 479 were adults and 2 were children.

The observation rate decreased from 57.8% in 2023 to 34% in 2024 with an increased number of volunteer counters countywide. Additional training was offered in January 2024 to review the mobile app and emphasize the importance of full surveys when possible. Full surveys assist with a more accurate count and provide more details with subpopulation data.

YEAR	SURVEYED		OBSE	RVED	TOTAL	
	#	%	#	%	#	%
2019	907	72.1	351	27.9	1,258	100
2020	874	69.1	391	30.9	1,265	100
2022	741	54.6	615	45.5	1,356	100
2023	683	42.2	937	57.8	1,620	100
2024	933	66.2	479	33.8	1,412	100

The next table provides a breakdown of the total number and percent of adults surveyed and observed by jurisdiction.

TABLE 6. Total Number and Percent of Unsheltered **Adults**Surveyed and Observed by Jurisdiction

JURISDICTION	SURVEYED		OBSE	RVED	TOTAL	
	#	%	#	%	#	%
Camarillo	58	72.5	22	27.5	80	100
Fillmore	7	53.8	6	46.2	13	100
Moorpark	2	40	3	60	5	100
Ojai	47	87	7	13	54	100
Oxnard	265	62.2	161	37.8	426	100
Port Hueneme	25	56.8	19	43.2	44	100
Santa Paula	60	68.2	28	31.8	88	100
Simi Valley	114	78.1	32	21.9	146	100
Thousand Oaks	117	67.2	57	32.8	174	100
Ventura	187	59.6	127	40.4	314	100
Unincorporated	51	75	17	25	68	100
Total	933	66.1	479	33.9	1,412	100

The following four tables focus on gender, ethnicity, race, and age for the 1,431 unsheltered adults and children who were surveyed and observed.

Gender

The following table provides a breakdown by gender for the 1,412 adults and 19 children under age 18 in families. HUD requires the summary to consist of male, female, transgender, non-binary, questioning, different identity, more than one gender, culturally specific identity, and unknown.

TABLE 7. Gender for Adults and Children							
GENDER	ADL	JLTS	CHILDREN	N FAMILIES			
	#	%	#	%			
Male (Boy if child)	987	69.9	10	52.6			
Female (Girl if child)	407	28.8	9	47.4			
Transgender	7	0.5	0	0			
Non-Binary	1	0.1	0	0			
Questioning	1	0.1	0	0			
Different Identity	0	0	0	0			
More Than One Gender	9	0.6	0	0			
Culturally Specific Identity (e.g., Two-Spirit)	0	0	0	0			
Total	1,412	100	19	100			

Of the 9 persons that identified as more than one gender, 9 persons identified as both male and female. One person selected female and questioning, one selected female and transgender, and the last person selected male and non-binary.





Race and Ethnicity

Table 8 provides a breakdown by race and ethnicity for the 1,412 adults and 19 children under age 18 in families. HUD requires the summary to consist of Hispanic/Latin(a)(o)(x) and Non-Hispanic/Latin(a)(o)(x).

TABLE 8. Ethnicity for Adults and Children							
ETHNICITY	ADL	JLTS	CHILDREN I	N FAMILIES			
	#	%	#	%			
American Indian, Alaska Native, or Indigenous	21	1.5	1	5.3			
American Indian, Alaska Native, or Indigenous & Hispanic/Latina/e/o	5	0.4	0	0			
Asian or Asian American	16	1.1	0	0			
Asian or Asian American & Hispanic/Latina/e/o	1	0.1	0	0			
Black, African American, or African	72	5.1	0	0			
Black, African American, or African & Hispanic/Latina/e/o	2	0.1	0	0			
Hispanic/Latina/e/o	529	37.5	10	52.6			
Middle Eastern or North African	1	0.1	0	0			
Middle Eastern or North African & Hispanic/Latina/e/o	0	0.0	0	0			
Native Hawaiian or Pacific Islander	5	0.4	0	0			
Native Hawaiian or Pacific Islander & Hispanic/Latina/e/o	0	0.0	0	0			
White	673	47.7	7	36.8			
White & Hispanic/Latina/e/o	53	3.8	0	0			
Multi-Racial & Hispanic/Latina/e/o	5	0.4	0	0			
Multiple Races (not Hispanic/Latina/e/o)	12	0.8	0	0			
Unknown	17	1.2	1	5.3			
Total	1,412	100	19	100			

Age

Table 9 provides a breakdown by age of the 1,412 adults and 19 children under age 18 in families.

TABLE 9. Unsheltered Adults and Children by Age				
ADULTS	#	%		
Under Age 18	19	100		
Subtotal	19	100		
Ages 18 – 24	55	3.9		
Age 25 - 34	229	16.2		
Age 35 - 44	313	22.2		
Age 45 – 54	322	22.8		
Age 55 - 64	342	24.2		
Age 65+	151	10.7		
Subtotal	1412			
Total	1,431	100		



Other Subpopulations

Table 10 only includes self-reported responses from the 1,412 adults. The most notable finding concerns chronically homeless adults. Nearly half (48.6%) of adults were chronically homeless in 2023 and nearly half (48.0%) of adults in 2024.

TABLE 10. Unsheltered Adults b	by Subpopulations
---------------------------------------	-------------------

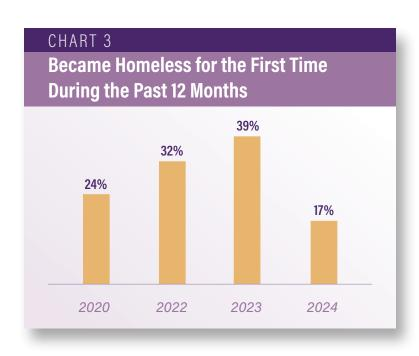
SUBPOPULATIONS	2023		2024		DIFFERENCE	
	#	%	#	%	#	%
Chronically Homeless Adults	787	48.6	678	48	-109	-13.9
Families including Chronically Homeless Families	7*		10**		3	+42.9
Persons w/Chronic Health Conditions	428	26.4	438	31.0	+10	+2.3
Persons w/a Developmental Disability	131	8.1	102	7.2	-29	-22.1
Persons w/HIV/AIDS	10	0.6	9	0.6	-1	-10
Persons w/Mental Health Problems	353	21.8	349	24.7	-4	-1.1
Persons w/a Physical Disability	334	20.6	346	24.5	+12	+3.6
Substance Users	599	37.0	422	29.9	-177	-29.5
Veterans	134	8.3	69	4.9	-63	-49
Experiencing Homelessness Because Fleeing Domestic Violence, Dating Violence, Sexual Assault, or Stalking	99	6.1	237	16.8	+138	+139

^{*}In 2023, seven families consisted of 22 persons of which 9 were adults and 13 were children, none of whom were chronically homeless.

Other Survey Questions

Did you become homeless for the first time in the last 12 months?

Chart 3 shows that the percentage of unsheltered adults who became homeless for the first time during the past 12 months is decreasing. Nearly one-fourth (24%) of unsheltered adults in 2020, nearly one-third (32%) in 2022, more than one-third (39%) in 2023 and less than one-fourth in 2024 (17%).



^{**}In 2024, 10 families consisted of 44 persons of which 25 were adults and 19 were children. Of the 10 families, 5 were chronically homeless and include 14 adults and 10 children.

Additional resources for homelessness prevention have been dedicated through the State of California and Ventura County Continuum of Care. The rental assistance, utility assistance and landlord engagement have provided more stability for many households who were at risk of homelessness during program year 2023.

TABLE 11. Other Survey Questions					
DEMOGRAPHIC INFORMATION	n=1,412				
	#	%			
Are you a current or former foster youth?	61	4.3			
Do you have a chronic health condition?	285	20.2			
Do you have any family or friends that you would like to reconnect with even if you do not currently know how to reach them?	155	11.0			
Do you receive disability benefits?	113	8.0			
Do you remember the address of the place you were living before you became homeless this time?	408	28.9			
Have you been released from jail or prison in the last 12 months?	191	13.5			
How long have you been homeless this time?					
0 to 3 months	71	5.0			
4 to 6 months	75	5.3			
7 to 11 months	52	3.7			
12 to 23 months	102	7.2			
24 to 35 months	78	5.5			
36 months or more	473	33.5			
Unknown	561	39.8			
Total	1,412	100			
How long in months have you been in this community?					
0 to 3 months	78	5.5			
4 to 6 months	51	3.6			
7 to 11 months	32	2.3			
12 to 23 months	58	4.1			
24 to 35 months	52	3.7			
36 months or more	558	39.5			
Unknown	583	41.3			
Total	1,412	100			

TABLE 11. Other Survey Questions (continued)				
DEMOGRAPHIC INFORMATION	n=1,412			
DEMOGRATION ON ONLY	#	%		
How much is your monthly income?				
No Income	458	32.4		
\$1 - \$500	104	7.4		
\$501 - \$1,000	87	6.2		
More than \$1,000	143	10.1		
Unknown	620	43.9		
Total	1,412	100		
Where were you sleeping on the night of the Count?				
Abandoned building	20	1.4		
Bus, train station, airport	9	0.6		
Outdoor encampment	294	20.8		
Park	59	4.2		
Street or sidewalk	207	14.7		
Under bridge/overpass	18	1.3		
Vehicle/boat/RV	292	20.7		
Other	41	2.9		
Unknown	472	33.4		
Total	1,412	100		





BACKGROUND INFORMATION

The U.S. Department of Housing and Urban Development (HUD), as part of its requirements for local jurisdictions to continue to receive Continuum of Care (CoC) funding for homeless persons, has asked local jurisdictional applicants to conduct a "one-day point-in-time" unsheltered and sheltered homeless count every other year since 2005 during the last 10 days of January. However, since 2012, HUD requires a sheltered count every year, which includes emergency shelters and transitional housing programs, including safe havens. The Ventura County CoC, however, has conducted an annual unsheltered and sheltered count since 2009 with the exception of 2021 which only included those sheltered due to the COVID-19 pandemic.

In addition, HUD requires local jurisdictional applicants to gather data for the following subpopulations: chronically homeless individuals, chronically homeless families, persons with mental illness, persons with HIV/AIDS, substance users, veterans, victims of domestic violence, unaccompanied youth under age 18, and youth ages 18 – 24.

A. When were the 2024 Count and Subpopulation Surveys conducted?

The homeless count and subpopulation surveys were conducted on January 24, 2024 to survey persons who slept sheltered or unsheltered on the night of January 23, 2024. Additionally, HUD allows for communities to survey persons at service site locations and other areas such as homeless encampments within seven days following the night of the count. In Ventura County, each community lead identified service sites and other areas to survey. Service providers, volunteers and law enforcement partners assisted with surveying these locations on days following the count, including encampments. The person had to report sleeping in a "place not meant for human habitation" on the night of January 23, 2024 to be included in the count. Identifier information was collected to prevent duplication.

The local Homeless Management Information System (HMIS) was used to complete the sheltered count on the same day. Those agencies that operate an emergency shelter or transitional housing program and do not participate in HMIS completed a survey with the same information as collected in HMIS.

B. Who was counted and surveyed in 2024?

Only those persons who met HUD's definition of homelessness were counted and surveyed. HUD considers a person homeless only when he/she lives:

- In places not meant for human habitation, such as cars, parks, sidewalks, and abandoned buildings;
- In an emergency shelter;
- In transitional housing; and
- In a safe haven.



HUD does not consider the following persons to be homeless—persons who are "doubled up," or persons who are "near homelessness"—but considers them to be at-risk of becoming homeless. Such persons were not included in the homeless count. The 2022 Census Bureau data noted that 9.5% or approximately 79,123 of the county's 832,871 residents or approximately 26,000 households in the County were living below the poverty level. These persons are at risk of becoming homeless. Many of these persons can become homeless because of social structural issues such as increases in rent, loss

BACKGROUND INFORMATION

of job, and rising health care costs. In addition, personal experiences such as domestic violence, physical disabilities, mental illness, and substance abuse can cause members of a low-income household or an entire household to become homeless. Often, one or more of these experiences factor into a household's homeless experience as suggested in Table 11.

The Ventura County Continuum of Care homeless services system saw 6,060 persons including 5,271 adults and 1,215 persons in families, including 759 children. 31% of those served by homeless service providers in 2023 were seniors (55 and older). A total of 3,284 referrals were made to programs including homeless prevention assistance, emergency shelter, transitional housing, and rapid re-housing. In all programs that work to connect persons with permanent housing (emergency shelter, transitional housing, and rapid re-housing) 57% of persons served were assisted with permanent housing. While the system continues to experience challenges in identifying affordable and available housing units for all persons that need them, persons in permanent housing programs (rapid re-housing and permanent housing) saw a greater than 95% success rate in retaining permanent housing. The 40 participating partner agencies and their various programs are successful in housing individuals and families and supporting those households in achieving housing stability when the right resources are available.

During 2023, Ventura County 211 continued to see calls for housing assistance which resulted in the top unmet need category. The charts below show calls from persons who were at-risk of homelessness or currently unhoused in each jurisdiction throughout the County.

At-Risk of Homelessness					
# CLIENTS	% CLIENTS				
449	36.27				
256	20.68				
151	12.20				
126	10.18				
92	7.43				
42	3.39				
40	3.23				
28	2.26				
24	1.94				
16	1.29				
6	0.48				
4	0.32				
2	0.16				
2	0.16				
1,238	100.00				
	# CLIENTS 449 256 151 126 92 42 40 28 24 16 6 4 2				

Currently Unhoused					
CITY	# CLIENTS	% CLIENTS			
Oxnard	785	36.43			
Ventura	672	31.18			
Simi Valley	189	8.77			
Thousand Oaks	180	8.35			
Camarillo	113	5.24			
Santa Paula	90	4.18			
Port Hueneme	41	1.90			
Moorpark	34	1.58			
Fillmore	23	1.07			
Ojai	19	0.88			
Oak View	6	0.28			
Somis	3	0.14			
Total	2,155	100.00			

Course males I Imbe access of

BACKGROUND INFORMATION

The County of Ventura Healthcare for the Homeless reported 2,521 persons enrolled that met the Health Resources & Services Administration (HRSA) definition of homeless (includes doubled-up and at-risk persons). Of this number, approximately 90% (2,269) were literally homeless (on the streets, emergency shelter or transitional housing).

The Ventura County Office of Education also tracks the number of homeless students through a broader definition of homelessness set by the Federal Department of Education. Currently, 7,455 students are classified under the McKinney Vento Act and data collected in the 2023 school year showed that 6,952 students were temporarily doubled up or at-risk of homelessness. Of those, approximately 500 students met the HUD definition of homelessness. This data includes all public K-12 schools in Ventura County.

C. Who carried out the count and subpopulation survey?

Approximately 450 volunteers helped with the unsheltered count and subpopulation survey. Each city had volunteer teams that were coordinated by a team leader(s). In addition, volunteer teams were coordinated by a team leader(s) to count in unincorporated areas of the county. Teams counted on the streets, in encampments, at non-residential program sites that served homeless persons such as food programs, health care centers, one stop services, and public assistance sites.

Volunteer efforts were coordinated by the County Executive Office (CEO), which is responsible to the Board of Supervisors for the general administration and coordination of all County operations and programs (see www.ventura.org/county-executive-office). The CEO's office also provides staff support to the Countywide Continuum of Care. The CEO consulted with the Institute for Urban Initiatives to complete the count and subpopulation survey.

Urban Initiatives is a community-based research and development agency that has completed many housing and homeless assessments including several homeless counts for cities and counties throughout Southern California. It consists of several agencies that respond to the economic, housing, and social needs of neighborhoods, cities, and counties from community, regional, national, international, and faith-based perspectives (see www.urban-initiatives.org).

The CEO also consulted with the Ventura County Continuum of Care Alliance (VCCCA), whose mission is to facilitate an end to homelessness in Ventura County by coordinating funding, housing, and service strategies that prevent and end homelessness to plan and coordinate the count. The VCCCA is made up of individuals and representatives who support the mission, including those from the service sector (mental health agencies, health care agencies, social service providers, victim advocates, and educational institutions), housing agencies (non-profit and for-profit developers, housing authorities), law enforcement, and advocates (faith community, formerly homeless and neighborhood groups). For more information about VCCCA, visit www.venturacoc.org.







UNSHELTERED COUNTY AND SURVEY METHODOLOGY

Unsheltered Count and Survey

A homeless count and subpopulation survey instrument was used to gather unsheltered data by volunteer counters. The survey data was gathered primarily by utilizing the Simtech Solutions Counting Us mobile app.

A digital survey form was designed to simplify the surveyor's experience; only relevant questions were displayed based on the answers already entered, eliminating the need for surveyors to devote time and effort to determine which questions to ask, and resulting in a simpler linear surveying experience.

Volunteers entered responses to survey questions on their mobile devices where survey data was instantly submitted to a regional command center. The survey questions were focused on gathering demographic information and subpopulation as required by HUD. The instrument focused on gathering responses that were used to create an identifier and to determine the number of persons for each subpopulation required by HUD. All information gathered through this instrument remains confidential.

During the count, volunteers collected the following information concerning every homeless person counted: first initial of first name, first initial of last name, gender, race, age by code, and physical disability. The information for each encounter was exported into a data base. The information was used to create an identifier for each person. For example, a homeless person may have the following code of "WTM56Y." This means that this person's first name began with "W", last name began with "T", he was male "M", he was White "5", in the age range of 45-54 "6", and said "yes" when asked if they had a physical disability.

FIRST INITIAL	LAST INITIAL	GENDER	RACE	AGE	PHYSICAL DISABILITY
W	Т	M	5	6	Yes

If the same identifier appeared more than once, it was assumed that this was the same person and the person would only be counted once. An example to illustrate how this process worked is noted in the table below. Numbers 6 and 7 (shaded in gray) would be considered the same person. If for some reason there was doubt that numbers 6 and 7 were the same person, other data collected on the same two people would be used to address the doubt.

NUMBER OF PERSONS	FIRST INITIAL	LAST INITIAL	GENDER	RACE	AGE	PHYSICAL DISABILITY
1	J	Н	F	5	6	No
2	Н	Т	M	4	7	No
3	R	K	F	4	5	No
4	K	N	M	1	4	Yes
5	F	А	M	3	3	No
6	J	F	M	5	5	Yes
7	J	F	M	5	5	Yes

UNSHELTERED COUNTY AND SURVEY METHODOLOGY

The obtained data also provided the opportunity to break down the number of homeless persons counted by gender, ethnicity, age range, and state born. Thus, the questions served two purposes—basic demographic information and the prevention of duplication.

¹ The code for race was 1=African American or Black; 2=American Indian or Alaskan Native; 3=Asian; 4=Native Hawaiian or Pacific Islander; 5=White; 6=Multiple Races or Other, 7=Don't Know; and 8=Refused to Answer.

The survey instrument also focused on gathering responses to several questions to determine the number of persons for each of the eight subpopulations required by HUD, which include:

- Chronically Homeless Individuals;
- Chronically Homeless Families;
- Persons with HIV/AIDS;
- Persons with Chronic Substance Abuse;
- Persons with Severe Mental Illness;

- Unaccompanied Youth under Age 18;
- Veterans:
- Persons fleeing Domestic Violence; and
- Youth Ages 18 to 24.

Other subpopulation data was also collected for:

- Persons released from jail during past 12 months after serving a court-ordered sentence;
- Persons with a Physical Disability;
- Persons with a Developmental Disability;
- Persons with Chronic Health Conditions; and
- Seniors age 62+.

A HUD approved extrapolation methodology was used to estimate population demographics for the observation surveys. This methodology applies the surveyed proportion of demographic data to the total population experiencing homelessness for an extrapolated estimate.

Sheltered Count and Survey

As required by HUD, the sheltered count included the number of persons and households sleeping in emergency shelters (including seasonal shelters) and transitional housing, which were listed on the Housing Inventory Chart (HIC) (see Appendix D). In addition, any persons staying in hotels or motels as a result of receiving a voucher from a social service agency were included in the sheltered count per HUD's instructions if the voucher program was listed on the HIC.

The HIC is updated and submitted to HUD in May of each year, as part of the annual Point-in-Time count process. Prior to the homeless count, the HIC was updated by CEO staff to include any new programs or exclude any programs no longer operational.

HUD encourages the use of HMIS data to generate sheltered counts and subpopulation data for programs with 100% of beds participating in HMIS. Thus, HMIS was used to gather the total number of occupied beds and the number of persons for each subpopulation. Data was also collected on the total number of occupied beds and the number of persons for each subpopulation for non-participating HMIS programs. The same questions used to collect subpopulation data through HMIS were used for the data collection instrument.

² The code for age included: 0=under 5; 1=5-12; 2=13-17; 3=18-24; 4=25-34; 5=35-44; 6=45-54; 7=55-61; and 8=62+.



This section provides a breakdown of each of the following unsheltered subpopulations:

- Chronically homeless adults
- Women
- Veterans
- Youth ages 18 24

Chronically Homeless Adults

CHRONICALLY HOMELESS ADULTS				
DEMOGRAPHIC INFORMATION	n=678			
And the second of the second o	#	%		
Are you a current or former foster youth?	58	8.6		
Are you a survivor of domestic violence?	150	22.1		
Are you a veteran?	37	5.5		
Chronically Homeless*	678	100		
Do you have a chronic health condition?	348	51.3		
Do you have a developmental disability?	86	12.7		
Do you have a mental health disorder?	285	42.1		
Do you have a physical disability?	274	40.4		
Do you have a substance use disorder?	336	49.5		
Do you have AIDS or an HIV related illness?	7	1.1		
Do you have any family or friends that you would like to reconnect with even if you do not currently know how to reach them?	147	21.7		
Do you receive disability benefits?	136	20.4		
Do you remember the address of the place you were living before you became homeless this time?	334	49.3		
Have you been released from jail or prison in the last 12 months?	167	27.6		
How long have you been homeless this time?				
0 to 3 months	5	0.7		
4 to 6 months	3	0.4		
7 to 11 months	0	0.0		
12 to 23 months	92	13.6		
24 to 35 months	79	11.6		
36 months or more	499	73.7		
Unknown	0	0.0		
Total	678	100		

## Now long in months have you been in this community? O to 3 months	CHRONICALLY HOMELESS ADULTS (continued)					
How long in months have you been in this community? 0 to 3 months 4 to 6 months 7 to 11 months 12 to 23 months 51 7.5 24 to 35 months 36 months or more 515 75.9 Unknown 10 1.5 Total How many months did you stay in shelter or on the streets over the past 3 years? 0 to 3 months 12 to 23 months 20 2.9 7 to 11 months 9 1.3 12 to 23 months 20 2.9 7 to 11 months 12 to 23 months 20 3.9 24 to 35 months 15 10.1 How many months did you stay in shelter or on the streets over the past 3 years? O to 3 months 4 to 6 months 20 2.9 7 to 11 months 12 to 23 months 12 to 23 months 13 to 24 to 35 months 14 to 6 months 15 to 11 months 16 8 100 How much is your monthly income? No Income Total How much is your monthly income? No Income 376 55.5 \$1 - \$500 \$6 12.7 \$501 - \$1,000 73 10.8 More than \$1,000 119 17.5 Unknown 24 3.5 Total Is this the first time you have been homeless? 311 45.8 What is your age? 18 to 24 15 2.2 25 - 34 100 14.7 35 - 44 141 20.8 45 - 54 155 22.8 55 - 64 205 30.3 30.3 66+	n=678					
0 to 3 months 34 5.0 4 to 6 months 20 2.9 7 to 11 months 7 1.1 12 to 23 months 51 7.5 24 to 35 months 41 6.1 36 months or more 515 75.9 Unknown 10 1.5 Total 678 100 How many months did you stay in shelter or on the streets over the past 3 years? 0 to 3 months 68 10.1 4 to 6 months 20 2.9 7 to 11 months 20 2.9 1 to 23 months 26 3.9 24 to 35 months 21 3.1 36 months or more 207 30.5 Unknown 327 48.2 Total 678 100 How much is your monthly income? 86 12.7 No Income 376 55.5 \$1 - \$500 86 12.7 \$501 - \$1,000 73 10.8 More than \$1,000 119 17.5 Unknown 24 3.5		#	%			
4 to 6 months 20 2.9 7 to 11 months 7 1.1 12 to 23 months 51 7.5 24 to 35 months 41 6.1 36 months or more 515 75.9 Unknown 10 1.5 How many months did you stay in shelter or on the streets over the past 3 years? 100 0 to 3 months 68 10.1 4 to 6 months 20 2.9 7 to 11 months 9 1.3 12 to 23 months 26 3.9 24 to 35 months 21 3.1 36 months or more 207 30.5 Unknown 327 48.2 Total 678 100 How much is your monthly income? 55.5 \$1 - \$500 86 12.7 \$501 - \$1,000 73 10.8 More than \$1,000 119 17.5 Unknown 24 3.5 What is your age? 18 to 24 15 2.2 18 to 24 15 2.2 25 - 34 100 14.7						
7 to 11 months 7 1.1 12 to 23 months 51 7.5 24 to 35 months 41 6.1 36 months or more 515 75.9 Unknown 10 1.5 Total 678 100 How many months did you stay in shelter or on the streets over the past 3 years? 68 10.1 0 to 3 months 68 10.1 4 to 6 months 20 2.9 7 to 11 months 9 1.3 12 to 23 months 26 3.9 24 to 35 months 21 3.1 36 months or more 207 30.5 Unknown 327 48.2 Total 678 100 How much is your monthly income? 678 100 No Income 376 55.5 \$1 - \$500 86 12.7 \$501 - \$1,000 73 10.8 More than \$1,000 119 17.5 Unknown 24 3.5 What is your age? 15 2.2 18 to 24 15 2.2 <td></td> <td>34</td> <td></td>		34				
12 to 23 months 51 7.5 24 to 35 months 41 6.1 36 months or more 515 75.9 Unknown 10 1.5 Total 678 100 How many months did you stay in shelter or on the streets over the past 3 years? 0 to 3 months 68 10.1 4 to 6 months 20 2.9 7 to 11 months 9 1.3 12 to 23 months 26 3.9 24 to 35 months 21 3.1 36 months or more 207 30.5 Unknown 327 48.2 Total 678 100 How much is your monthly income? 376 55.5 \$1 - \$500 86 12.7 \$501 - \$1,000 73 10.8 More than \$1,000 119 17.5 Unknown 24 3.5 Total 678 100 Is this the first time you have been homeless? 311 45.8 What is your age? 18 to 24 15 2.2		20	2.9			
24 to 35 months or more 515 75.9 Unknown 10 1.5 Total 678 100 How many months did you stay in shelter or on the streets over the past 3 years? 0 to 3 months 68 10.1 4 to 6 months 20 2.9 7 to 11 months 9 1.3 12 to 23 months 26 3.9 24 to 35 months 21 3.1 36 months or more 207 30.5 Unknown 327 48.2 Total 678 100 How much is your monthly income? 376 55.5 \$1 - \$500 86 12.7 \$501 - \$1,000 73 10.8 More than \$1,000 119 17.5 Unknown 24 3.5 Total 678 100 Is this the first time you have been homeless? 311 45.8 What is your age? 15 2.2 18 to 24 15 2.2 25 - 34 100 14.7 35 - 44 141<			1.1			
Total Tota	12 to 23 months	51	7.5			
Unknown 10 1.5 How many months did you stay in shelter or on the streets over the past 3 years? 0 to 3 months 68 10.1 4 to 6 months 20 2.9 7 to 11 months 9 1.3 12 to 23 months 26 3.9 24 to 35 months 21 3.1 36 months or more 207 30.5 48.2 Unknown 327 48.2 Total 678 100 How much is your monthly income? 376 55.5 \$1 - \$500 86 12.7 \$501 - \$1,000 73 10.8 More than \$1,000 119 17.5 Unknown 24 3.5 Total 678 100 Is this the first time you have been homeless? 311 45.8 What is your age? 15 2.2 18 to 24 15 2.2 25 - 34 100 14.7 35 - 44 141 20.8 45 - 54 155 22.8 55	24 to 35 months	41	6.1			
Total 678 100 How many months did you stay in shelter or on the streets over the past 3 years? 68 10.1 0 to 3 months 68 10.1 4 to 6 months 20 2.9 7 to 11 months 9 1.3 12 to 23 months 26 3.9 24 to 35 months 21 3.1 36 months or more 207 30.5 Unknown 327 48.2 Total 678 100 How much is your monthly income? 376 55.5 \$1 - \$500 86 12.7 \$501 - \$1,000 73 10.8 More than \$1,000 119 17.5 Unknown 24 3.5 Total 678 100 Is this the first time you have been homeless? 311 45.8 What is your age? 15 2.2 18 to 24 15 2.2 25 - 34 100 14.7 35 - 44 141 20.8 45 - 54	36 months or more	515	75.9			
How many months did you stay in shelter or on the streets over the past 3 years? 0 to 3 months 68 10.1 4 to 6 months 20 2.9 7 to 11 months 9 1.3 12 to 23 months 26 3.9 24 to 35 months 21 3.1 36 months or more 207 30.5 Unknown 327 48.2 Total 678 100 How much is your monthly income? No Income 376 55.5 \$1 - \$500 86 12.7 \$501 - \$1,000 73 10.8 More than \$1,000 119 17.5 Unknown 24 3.5 Total 678 100 Is this the first time you have been homeless? 18 to 24 15 2.2 25 - 34 100 14.7 35 - 44 141 20.8 45 - 54 55 - 64 55 - 64 50 9.2	Unknown	10	1.5			
the past 3 years? 0 to 3 months 68 10.1 4 to 6 months 20 2.9 7 to 11 months 9 1.3 12 to 23 months 26 3.9 24 to 35 months 21 3.1 36 months or more 207 30.5 Unknown 327 48.2 Total 678 100 How much is your monthly income? No Income 376 55.5 \$1 - \$500 86 12.7 \$501 - \$1,000 73 10.8 More than \$1,000 119 17.5 Unknown 24 3.5 Unknown 25 3.5 Total 678 100 Is this the first time you have been homeless? 311 45.8 What is your age? 18 to 24 15 2.2 25 - 34 100 14.7 35 - 44 141 20.8 45 - 54 155 22.8 55 - 64 62 9.2	Total	678	100			
4 to 6 months 20 2.9 7 to 11 months 9 1.3 12 to 23 months 26 3.9 24 to 35 months 21 3.1 36 months or more 207 30.5 Unknown 327 48.2 Total 678 100 How much is your monthly income? 376 55.5 \$1 - \$500 86 12.7 \$501 - \$1,000 73 10.8 More than \$1,000 119 17.5 Unknown 24 3.5 Total 678 100 Is this the first time you have been homeless? 311 45.8 What is your age? 15 2.2 18 to 24 15 2.2 25 - 34 100 14.7 35 - 44 141 20.8 45 - 54 155 22.8 55 - 64 205 30.3 65+ 62 9.2						
7 to 11 months 9 1.3 12 to 23 months 26 3.9 24 to 35 months 21 3.1 36 months or more 207 30.5 Unknown 327 48.2 Total 678 100 How much is your monthly income? 86 12.7 No Income 376 55.5 \$1 - \$500 86 12.7 \$501 - \$1,000 73 10.8 More than \$1,000 119 17.5 Unknown 24 3.5 Total 678 100 Is this the first time you have been homeless? 311 45.8 What is your age? 15 2.2 18 to 24 15 2.2 25 - 34 100 14.7 35 - 44 141 20.8 45 - 54 155 22.8 55 - 64 205 30.3 65+ 62 9.2	0 to 3 months	68	10.1			
12 to 23 months 26 3.9 24 to 35 months 21 3.1 36 months or more 207 30.5 Unknown 327 48.2 Total 678 100 How much is your monthly income? 86 12.7 No Income 376 55.5 \$1 - \$500 86 12.7 \$501 - \$1,000 73 10.8 More than \$1,000 119 17.5 Unknown 24 3.5 Total 678 100 Is this the first time you have been homeless? 311 45.8 What is your age? 15 2.2 18 to 24 15 2.2 25 - 34 100 14.7 35 - 44 141 20.8 45 - 54 155 22.8 55 - 64 205 30.3 65+ 62 9.2	4 to 6 months	20	2.9			
24 to 35 months 21 3.1 36 months or more 207 30.5 Unknown 327 48.2 Total 678 100 How much is your monthly income? 86 10.0 No Income 376 55.5 \$1 - \$500 86 12.7 \$501 - \$1,000 73 10.8 More than \$1,000 119 17.5 Unknown 24 3.5 Total 678 100 Is this the first time you have been homeless? 311 45.8 What is your age? 15 2.2 25 - 34 100 14.7 35 - 44 141 20.8 45 - 54 155 22.8 55 - 64 205 30.3 65+ 62 9.2	7 to 11 months	9	1.3			
36 months or more 207 30.5 Unknown 327 48.2 Total 678 100 How much is your monthly income? 86 100 No Income 376 55.5 \$1 - \$500 86 12.7 \$501 - \$1,000 73 10.8 More than \$1,000 119 17.5 Unknown 24 3.5 Total 678 100 Is this the first time you have been homeless? 311 45.8 What is your age? 15 2.2 25 - 34 100 14.7 35 - 44 141 20.8 45 - 54 155 22.8 55 - 64 205 30.3 65+ 62 9.2	12 to 23 months	26	3.9			
Unknown 327 48.2 Total 678 100 How much is your monthly income?	24 to 35 months	21	3.1			
Total 678 100 How much is your monthly income? 376 55.5 No Income 376 55.5 \$1 - \$500 86 12.7 \$501 - \$1,000 73 10.8 More than \$1,000 119 17.5 Unknown 24 3.5 Total 678 100 Is this the first time you have been homeless? 311 45.8 What is your age? 15 2.2 25 - 34 100 14.7 35 - 44 141 20.8 45 - 54 155 22.8 55 - 64 205 30.3 65+ 62 9.2	36 months or more	207	30.5			
How much is your monthly income? 376 55.5 No Income 376 55.5 \$1 - \$500 86 12.7 \$501 - \$1,000 73 10.8 More than \$1,000 119 17.5 Unknown 24 3.5 Total 678 100 Is this the first time you have been homeless? 311 45.8 What is your age? 15 2.2 25 - 34 100 14.7 35 - 44 141 20.8 45 - 54 155 22.8 55 - 64 205 30.3 65+ 62 9.2	Unknown	327	48.2			
No Income 376 55.5 \$1 - \$500 86 12.7 \$501 - \$1,000 73 10.8 More than \$1,000 119 17.5 Unknown 24 3.5 Total 678 100 Is this the first time you have been homeless? 311 45.8 What is your age? 15 2.2 25 - 34 100 14.7 35 - 44 141 20.8 45 - 54 155 22.8 55 - 64 205 30.3 65+ 62 9.2	Total	678	100			
\$1 - \$500	How much is your monthly income?					
\$501 - \$1,000 73 10.8 More than \$1,000 119 17.5 Unknown 24 3.5 Total 678 100 Is this the first time you have been homeless? 311 45.8 What is your age? 15 2.2 25 - 34 100 14.7 35 - 44 141 20.8 45 - 54 155 22.8 55 - 64 205 30.3 65+	No Income	376	55.5			
More than \$1,000 119 17.5 Unknown 24 3.5 Total 678 100 Is this the first time you have been homeless? 311 45.8 What is your age? 15 2.2 25 - 34 100 14.7 35 - 44 141 20.8 45 - 54 155 22.8 55 - 64 205 30.3 65+ 62 9.2	\$1 - \$500	86	12.7			
Unknown 24 3.5 Total 678 100 Is this the first time you have been homeless? 311 45.8 What is your age? 15 2.2 25 - 34 100 14.7 35 - 44 141 20.8 45 - 54 155 22.8 55 - 64 205 30.3 65+ 62 9.2	\$501 - \$1,000	73	10.8			
Total 678 100 Is this the first time you have been homeless? 311 45.8 What is your age? 15 2.2 25 - 34 100 14.7 35 - 44 141 20.8 45 - 54 155 22.8 55 - 64 205 30.3 65+ 62 9.2	More than \$1,000	119	17.5			
Is this the first time you have been homeless? 311 45.8 What is your age? 15 2.2 25 - 34 100 14.7 35 - 44 141 20.8 45 - 54 155 22.8 55 - 64 205 30.3 65+ 62 9.2	Unknown	24	3.5			
What is your age? 15 2.2 25 - 34 100 14.7 35 - 44 141 20.8 45 - 54 155 22.8 55 - 64 205 30.3 65+ 62 9.2	Total	678	100			
18 to 24 15 2.2 25 - 34 100 14.7 35 - 44 141 20.8 45 - 54 155 22.8 55 - 64 205 30.3 65+ 62 9.2	Is this the first time you have been homeless?	311	45.8			
25 - 34 100 14.7 35 - 44 141 20.8 45 - 54 155 22.8 55 - 64 205 30.3 65+ 62 9.2	What is your age?					
35 - 44 141 20.8 45 - 54 155 22.8 55 - 64 205 30.3 65+ 62 9.2	18 to 24	15	2.2			
45 - 54 155 22.8 55 - 64 205 30.3 65+ 62 9.2	25 - 34	100	14.7			
55 - 64 205 30.3 65+ 62 9.2	35 – 44	141	20.8			
65+ 62 9.2	45 – 54	155	22.8			
	55 - 64	205	30.3			
Total 678 100	65+	62	9.2			
	Total	678	100			

CHRONICALLY HOMELESS ADULTS (continued)		
DEMOGRAPHIC INFORMATION	n=678	
	#	%
What is your gender?		
Women (Girl if child)	182	26.8
Man (Boy if child)	489	72.2
Culturally Specific Identity (e.g., Two-Spirit)	0	0.0
Transgender	3	0.4
Non-Binary	1	0.2
Questioning	0	0.0
Different Identity	0	0.0
More Than One Gender	3	0.4
Unknown	0	0.0
Total	678	100
What is your race/ethnicity?		
American Indian, Alaska Native, or Indigenous	19	2.7
Asian or Asian American	7	1.1
Black, African American or African	23	3.4
Hispanic/Latina/e/o	269	39.7
Middle Eastern or North African	0	0.0
Native Hawaiian or Pacific Islander	5	0.8
White	339	50.0
Multiple Races or Other	16	2.3
Unknown	0	0.0
Total	678	100
Where were you sleeping on the night of the Count?		
Abandoned building	20	2.9
Bus, train station, airport	7	1.0
Outdoor encampment	222	32.7
Park	24	3.5
Street or sidewalk	159	23.5
Under bridge/overpass	18	2.6
Vehicle/boat/RV	190	28.1
Other	38	5.7
Total	678	100

^{*}Several questions were asked to determine if the adult met HUD's definition of chronic homelessness which is an individual with a disability as defined in section 401(9) of the McKinney-Vento Assistance Act (42 U.S.C. 11360(9)) and who lives in a place not meant for human habitation, a safe haven, or in an emergency shelter, and has been homeless and living as described for at least 12 months* or on at least 4 separate occasions in the last 3 years, as long as the combined occasions equal at least 12 months.

Women

WOMEN			
DEMOGRAPHIC INFORMATION		n=407	
	#	%	
Are you a current or former foster youth?	25	6.1	
Are you a survivor of domestic violence?	151	37.2	
Are you a veteran?	3	0.7	
Chronically Homeless*	179	44.0	
Do you have a chronic health condition?	132	32.5	
Do you have a developmental disability?	24	5.8	
Do you have a mental health disorder?	118	28.9	
Do you have a physical disability?	107	26.4	
Do you have a substance use disorder?	103	25.3	
Do you have AIDS or an HIV related illness?	3	0.7	
Do you have any family or friends that you would like to reconnect with even if you do not currently know how to reach them?	62	15.2	
Do you receive disability benefits?	55	13.4	
Do you remember the address of the place you were living before you became homeless this time?	176	43.3	
Have you been released from jail or prison in the last 12 months?	63	15.5	
How long have you been homeless this time?			
0 to 3 months	31	7.6	
4 to 6 months	31	7.6	
7 to 11 months	24	5.8	
12 to 23 months	44	10.8	
24 to 35 months	32	7.9	
36 months or more	197	48.4	
Unknown	48	11.9	
Total	407	100	





WOMEN (continued)		
DEMOGRAPHIC INFORMATION		407
	#	%
How long in months have you been in this community?	0.0	
0 to 3 months	22	5.4
4 to 6 months	26	6.5
7 to 11 months	12	2.9
12 to 23 months	26	6.5
24 to 35 months	28	6.9
36 months or more	237	58.1
Unknown	56	13.7
Total	407	100
How many months did you stay in shelter or on the streets over the past 3 years?		
0 to 3 months	45	11.2
4 to 6 months	24	5.8
7 to 11 months	5	1.1
12 to 23 months	15	3.6
24 to 35 months	12	2.9
36 months or more	79	19.5
Unknown	227	55.9
Total	407	100
How much is your monthly income?		
No Income	192	47.3
\$1 - \$500	25	6.1
\$501 - \$1,000	40	9.8
More than \$1,000	75	18.4
Unknown	75	18.4
Total	407	100
Is this the first time you have been homeless?	172	42.2
What is your age?		
18 to 24	14	3.4
25 - 34	77	19.0
35 - 44	83	20.4
45 – 54	91	22.3
55 - 64	94	23.0
65+	48	11.9
Total	407	100

WOMEN (continued)		
DEMOGRAPHIC INFORMATION		407
What is your gander?	#	%
What is your gender?	004	070
Women (Girl if child)	394	97.0
Man (Boy if child)	0	0.0
Culturally Specific Identity (e.g., Two-Spirit)	2	0.4
Transgender	2	0.4
Non-Binary	0	0.0
Questioning	2	0.4
Different Identity	2	0.4
More Than One Gender	5	1.4
Unknown	0	0.0
Total	407	100
What is your race/ethnicity?		
American Indian, Alaska Native, or Indigenous	13	3.1
Asian or Asian American	3	0.7
Black, African American or African	17	4.2
Hispanic/Latina/e/o	144	35.5
Middle Eastern or North African	0	0.0
Native Hawaiian or Pacific Islander	4	1.0
White	219	53.8
Multiple Races or Other	3	0.7
Unknown	4	1.0
Total	407	100
Where were you sleeping on the night of the Count?		
Abandoned building	5	1.1
Bus, train station, airport	2	0.4
Outdoor encampment	132	32.5
Park	17	4.3
Street or sidewalk	70	17.3
Under bridge/overpass	10	2.5
Vehicle/boat/RV	156	38.3
Other	15	3.6
Total	407	100

^{*}Several questions were asked to determine if the adult met HUD's definition of chronic homelessness which is an individual with a disability as defined in section 401(9) of the McKinney-Vento Assistance Act (42 U.S.C. 11360(9)) and who lives in a place not meant for human habitation, a safe haven, or in an emergency shelter, and has been homeless and living as described for at least 12 months* or on at least 4 separate occasions in the last 3 years, as long as the combined occasions equal at least 12 months.

Veterans

VETERANS			
DEMOGRAPHIC INFORMATION		n=69	
	#	%	
Are you a current or former foster youth?	4	6.4	
Are you a survivor of domestic violence?	7	10.6	
Are you a veteran?	69	100	
Chronically Homeless*	37	53.2	
Do you have a chronic health condition?	23	34.0	
Do you have a developmental disability?	7	10.6	
Do you have a mental health disorder?	21	29.8	
Do you have a physical disability?	19	27.7	
Do you have a substance use disorder?	21	29.8	
Do you have AIDS or an HIV related illness?	3	4.3	
Do you have any family or friends that you would like to reconnect with even if you do not currently know how to reach them?	12	17.0	
Do you receive disability benefits?	21	29.8	
Do you remember the address of the place you were living before you became homeless this time?	32	46.8	
Have you been released from jail or prison in the last 12 months?	22	31.9	
How long have you been homeless this time?			
0 to 3 months	3	4.3	
4 to 6 months	9	12.8	
7 to 11 months	4	6.3	
12 to 23 months	4	6.3	
24 to 35 months	3	4.3	
36 months or more	43	61.7	
Unknown	3	4.3	
Total	69	100	



DEMOGRAPHIC INFORMATION # % %	VETERANS (continued)		
How long in months have you been in this community? 0 to 3 months 4 to 6 months 10 14.9 7 to 11 months 11 2.1 12 to 23 months 4 6.4 24 to 35 months 3 4.3 36 months or more 43 61.7 Unknown 3 4.2 Total How many months did you stay in shelter or on the streets over the past 3 years? 0 to 3 months 1 1 2.1 12 to 23 months 1 1 14.9 4 to 6 months 1 1 2.1 12 to 23 months 1 1 2.1 12 to 23 months 1 1 2.1 14 to 6 months 7 to 11 months 1 1 2.1 15 to 23 months 1 1 2.1 16 do 3 months 1 2.1 17.0 Unknown Total How much is your monthly income? No Income 19 27.7 \$1 - \$500 \$501 - \$1,000 \$501 - \$1,000 \$501 - \$1,000 \$501 - \$1,000 \$501 - \$1,000 \$100 Unknown Total S501 - \$1,000 \$501 - \$	DEMOGRAPHIC INFORMATION	n=	:69
0 to 3 months 5 6.4 4 to 6 months 10 14.9 7 to 11 months 1 2.1 12 to 23 months 4 6.4 24 to 35 months 3 4.3 36 months or more 43 61.7 Unknown 3 4.2 Total 69 100 How many months did you stay in shelter or on the streets over the past 3 years? 11 14.9 0 to 3 months 11 14.9 14.9 4 to 6 months 3 4.3 3 7 to 11 months 1 2.1 2.1 12 to 23 months 1 2.1 2.1 24 to 35 months 1 2.1 2.1 24 to 35 months 7 10.6 36 100 How moth is your more 12 17.0 17.0 Unknown 34 49.0 49.0 100 100 How much is your monthly income? 19 27.7 51-\$500 16 23.4 \$501-\$1,000 5 6.4 More than \$1,000 22 31		#	%
4 to 6 months 10 14.9 7 to 11 months 1 2.1 12 to 23 months 4 6.4 24 to 35 months 3 4.3 36 months or more 43 61.7 Unknown 3 4.2 Total 69 100 How many months did you stay in shelter or on the streets over the past 3 years? 69 100 How many months 11 14.9 4.3 4 to 6 months 1 2.1 1.49 4.3 4 to 6 months 1 2.1 1.2 1.2 1.2 1.2 1.2 1.2 1.2 1.2 1.2 1.2 1.2 1.2 1.2 1.0 6.6 3.6 3.6 3.6 4.3 3.3 4.3 3.3 4.3 3.3 4.3 4.3 3.1 1.2 1.2 1.0 1.2 1.0 1.0 1.0 1.0 1.2 1.0 1.0 1.0 1.0 1.0 1.0 1.0 1.0 1.0 1.0 1.0 1.0 1.0 1.0 1.0 <td< td=""><td></td><td></td><td></td></td<>			
7 to 11 months 1 2.1 12 to 23 months 4 6.4 24 to 35 months 3 4.3 36 months or more 43 61.7 Unknown 3 4.2 Total 69 100 How many months did you stay in shelter or on the streets over the past 3 years? 0 to 3 months 11 14.9 4 to 6 months 3 4.3 7 to 11 months 1 2.1 12 to 23 months 1 2.1 24 to 35 months 7 10.6 36 months or more 12 17.0 Unknown 34 49.0 Total 69 100 How much is your monthly income? 19 27.7 \$1 - \$500 16 23.4 \$501 - \$1,000 5 6.4 More than \$1,000 22 31.9 Unknown 7 10.6 Total 69 100 Is this the first time you have been homeless? 28 40.4 What is your age? 1		5	6.4
12 to 23 months 4 6.4 24 to 35 months 3 4.3 36 months or more 43 61.7 Unknown 3 4.2 Total 69 100 How many months did you stay in shelter or on the streets over the past 3 years? 0 to 3 months 11 14.9 4 to 6 months 3 4.3 7 to 11 months 1 2.1 12 to 23 months 1 2.1 24 to 35 months 7 10.6 36 months or more 12 17.0 Unknown 34 49.0 Total 69 100 How much is your monthly income? 19 27.7 \$1 - \$500 16 23.4 \$501 - \$1,000 5 6.4 More than \$1,000 22 31.9 Unknown 7 10.6 Total 69 100 Is this the first time you have been homeless? 28 40.4 What is your age? 1 2.1 18 to 24 1		10	14.9
24 to 35 months or more 43 61.7 Unknown 3 4.2 Total 69 100 How many months did you stay in shelter or on the streets over the past 3 years? 0 to 3 months 11 14.9 4 to 6 months 3 4.3 7 to 11 months 1 2.1 12 to 23 months 1 2.1 24 to 35 months 7 10.6 36 months or more 12 17.0 Unknown 34 49.0 Total 69 100 How much is your monthly income? 19 27.7 \$1 - \$500 16 23.4 \$501 - \$1,000 5 6.4 More than \$1,000 22 31.9 Unknown 7 10.6 Total 69 100 Is this the first time you have been homeless? 28 40.4 What is your age? 1 2.1 18 to 24 1 2.1 25 - 34 5 6.4 35 - 44 12 17.0<		1	2.1
Total General Street Total Street Total General Street Total Str	12 to 23 months	4	6.4
Unknown 3 4.2 Total 69 100 How many months did you stay in shelter or on the streets over the past 3 years? 11 14.9 0 to 3 months 11 14.9 4 to 6 months 3 4.3 7 to 11 months 1 2.1 12 to 23 months 7 10.6 36 months or more 12 17.0 Unknown 34 49.0 Total 69 100 How much is your monthly income? 19 27.7 \$1 - \$500 16 23.4 \$501 - \$1,000 5 6.4 More than \$1,000 22 31.9 Unknown 7 10.6 Total 69 100 Is this the first time you have been homeless? 28 40.4 What is your age? 1 2.1 18 to 24 1 2.1 25 - 34 5 6.4 35 - 44 12 17.0 45 - 54 13 19.1 55 - 64 20 29.8 65+ 18 25.6	24 to 35 months	3	4.3
Total 69 100 How many months did you stay in shelter or on the streets over the past 3 years? 11 14.9 0 to 3 months 11 14.9 4 to 6 months 3 4.3 7 to 11 months 1 2.1 12 to 23 months 7 10.6 36 months or more 12 17.0 Unknown 34 49.0 Total 69 100 How much is your monthly income? 19 27.7 \$1 - \$500 16 23.4 \$501 - \$1,000 5 6.4 More than \$1,000 22 31.9 Unknown 7 10.6 Total 69 100 Is this the first time you have been homeless? 28 40.4 What is your age? 1 2.1 18 to 24 1 2.1 25 - 34 5 6.4 35 - 44 12 17.0 45 - 54 13 19.1 55 - 64 20	36 months or more	43	61.7
How many months did you stay in shelter or on the streets over the past 3 years? 0 to 3 months 11 14.9 4 to 6 months 3 4.3 7 to 11 months 1 2.1 12 to 23 months 1 2.1 24 to 35 months 7 10.6 36 months or more 12 17.0 Unknown Total How much is your monthly income? No Income 19 27.7 \$1 - \$500 16 23.4 \$501 - \$1,000 More than \$1,000 15 6.4 More than \$1,000 Is this the first time you have been homeless? What is your age? 18 to 24 1 2.1 25 - 34 5 6.4 35 - 44 12 17.0 45 - 54 13 19.1 55 - 64 20 29.8 65 + 18 25.6	Unknown	3	4.2
the past 3 years? 0 to 3 months 11 14.9 4 to 6 months 3 4.3 7 to 11 months 1 2.1 12 to 23 months 1 2.1 24 to 35 months 7 10.6 36 months or more 12 17.0 Unknown Total How much is your monthly income? No Income 19 27,7 \$1 - \$500 16 23.4 \$501 - \$1,000 More than \$1,000 19 22 31.9 Unknown Total 10 23.4 What is your age? 18 to 24 1 2.1 25 - 34 5 6.4 35 - 44 12 17.0 45 - 54 13 19.1 55 - 64 20 29.8 65 +	Total	69	100
4 to 6 months 3 4.3 7 to 11 months 1 2.1 12 to 23 months 1 2.1 24 to 35 months 7 10.6 36 months or more 12 17.0 Unknown 34 49.0 Total 69 100 How much is your monthly income? 19 27.7 \$1 - \$500 16 23.4 \$501 - \$1,000 5 6.4 More than \$1,000 22 31.9 Unknown 7 10.6 Total 69 100 Is this the first time you have been homeless? 28 40.4 What is your age? 1 2.1 18 to 24 1 2.1 25 - 34 5 6.4 35 - 44 12 17.0 45 - 54 13 19.1 55 - 64 20 29.8 65+ 18 25.6			
7 to 11 months 1 2.1 12 to 23 months 1 2.1 24 to 35 months 7 10.6 36 months or more 12 17.0 Unknown 34 49.0 Total 69 100 How much is your monthly income? No Income 19 27.7 \$1 - \$500 16 23.4 \$501 - \$1,000 5 6.4 More than \$1,000 22 31.9 Unknown 7 10.6 Total 69 100 Is this the first time you have been homeless? 28 40.4 What is your age? 28 40.4 What is your age? 1 2.1 25 - 34 5 6.4 35 - 44 12 17.0 45 - 54 13 19.1 55 - 64 20 29.8 65+ 18 25.6	0 to 3 months	11	14.9
12 to 23 months 1 2.1 24 to 35 months 7 10.6 36 months or more 12 17.0 Unknown 34 49.0 Total 69 100 How much is your monthly income? 19 27.7 \$1 - \$500 16 23.4 \$501 - \$1,000 5 6.4 More than \$1,000 22 31.9 Unknown 7 10.6 Total 69 100 Is this the first time you have been homeless? 28 40.4 What is your age? 28 40.4 What is your age? 1 2.1 25 - 34 5 6.4 35 - 44 12 17.0 45 - 54 13 19.1 55 - 64 20 29.8 65+ 18 25.6	4 to 6 months	3	4.3
24 to 35 months 7 10.6 36 months or more 12 17.0 Unknown 34 49.0 Total 69 100 How much is your monthly income? 19 27.7 \$1 - \$500 16 23.4 \$501 - \$1,000 5 6.4 More than \$1,000 22 31.9 Unknown 7 10.6 Total 69 100 Is this the first time you have been homeless? 28 40.4 What is your age? 28 40.4 18 to 24 1 2.1 25 - 34 5 6.4 35 - 44 12 17.0 45 - 54 13 19.1 55 - 64 20 29.8 65+ 18 25.6	7 to 11 months	1	2.1
36 months or more 12 17.0 Unknown 34 49.0 Total 69 100 How much is your monthly income? 19 27.7 \$1 - \$500 16 23.4 \$501 - \$1,000 5 6.4 More than \$1,000 22 31.9 Unknown 7 10.6 Total 69 100 Is this the first time you have been homeless? 28 40.4 What is your age? 1 2.1 25 - 34 5 6.4 35 - 44 12 17.0 45 - 54 13 19.1 55 - 64 20 29.8 65+ 18 25.6	12 to 23 months	1	2.1
Unknown 34 49.0 Total 69 100 How much is your monthly income? 19 27.7 No Income 19 27.7 \$1 - \$500 16 23.4 \$501 - \$1,000 5 6.4 More than \$1,000 22 31.9 Unknown 7 10.6 Total 69 100 Is this the first time you have been homeless? 28 40.4 What is your age? 1 2.1 25 - 34 5 6.4 35 - 44 12 17.0 45 - 54 13 19.1 55 - 64 20 29.8 65+ 18 25.6	24 to 35 months	7	10.6
Total 69 100 How much is your monthly income? 19 27.7 No Income 19 27.7 \$1 - \$500 16 23.4 \$501 - \$1,000 5 6.4 More than \$1,000 22 31.9 Unknown 7 10.6 Total 69 100 Is this the first time you have been homeless? 28 40.4 What is your age? 1 2.1 25 - 34 5 6.4 35 - 44 12 17.0 45 - 54 13 19.1 55 - 64 20 29.8 65+ 18 25.6	36 months or more	12	17.0
How much is your monthly income? 19 27.7 \$1 - \$500 16 23.4 \$501 - \$1,000 5 6.4 More than \$1,000 22 31.9 Unknown 7 10.6 Total 69 100 Is this the first time you have been homeless? 28 40.4 What is your age? 1 2.1 25 - 34 5 6.4 35 - 44 12 17.0 45 - 54 13 19.1 55 - 64 20 29.8 65+ 18 25.6	Unknown	34	49.0
No Income 19 27.7 \$1 - \$500 16 23.4 \$501 - \$1,000 5 6.4 More than \$1,000 22 31.9 Unknown 7 10.6 Total 69 100 Is this the first time you have been homeless? 28 40.4 What is your age? 1 2.1 25 - 34 5 6.4 35 - 44 12 17.0 45 - 54 13 19.1 55 - 64 20 29.8 65+ 18 25.6	Total	69	100
\$1 - \$500	How much is your monthly income?		
\$501 - \$1,000	No Income	19	27.7
More than \$1,000 22 31.9 Unknown 7 10.6 Total 69 100 Is this the first time you have been homeless? 28 40.4 What is your age? 1 2.1 25 - 34 5 6.4 35 - 44 12 17.0 45 - 54 13 19.1 55 - 64 20 29.8 65+ 18 25.6	\$1 - \$500	16	23.4
Unknown 7 10.6 Total 69 100 Is this the first time you have been homeless? 28 40.4 What is your age? 1 2.1 25 - 34 5 6.4 35 - 44 12 17.0 45 - 54 13 19.1 55 - 64 20 29.8 65+ 18 25.6	\$501 - \$1,000	5	6.4
Total 69 100 Is this the first time you have been homeless? 28 40.4 What is your age? 1 2.1 25 - 34 5 6.4 35 - 44 12 17.0 45 - 54 13 19.1 55 - 64 20 29.8 65+ 18 25.6	More than \$1,000	22	31.9
Is this the first time you have been homeless? 28 40.4 What is your age? 1 2.1 18 to 24 1 2.1 25 - 34 5 6.4 35 - 44 12 17.0 45 - 54 13 19.1 55 - 64 20 29.8 65+ 18 25.6	Unknown	7	10.6
What is your age? 1 2.1 18 to 24 1 2.1 25 - 34 5 6.4 35 - 44 12 17.0 45 - 54 13 19.1 55 - 64 20 29.8 65+ 18 25.6	Total	69	100
18 to 24 1 2.1 25 - 34 5 6.4 35 - 44 12 17.0 45 - 54 13 19.1 55 - 64 20 29.8 65+ 18 25.6	Is this the first time you have been homeless?	28	40.4
25 - 34 5 6.4 35 - 44 12 17.0 45 - 54 13 19.1 55 - 64 20 29.8 65+ 18 25.6	What is your age?		
35 - 44 12 17.0 45 - 54 13 19.1 55 - 64 20 29.8 65+ 18 25.6	18 to 24	1	2.1
45 - 54 13 19.1 55 - 64 20 29.8 65+ 18 25.6	25 - 34	5	6.4
55 - 64 20 29.8 65+ 18 25.6	35 – 44	12	17.0
65+ 18 25.6	45 – 54	13	19.1
	55 - 64	20	29.8
Total 69 100	65+	18	25.6
	Total	69	100

VETERANS (continued)		
DEMOGRAPHIC INFORMATION		:69
What is your gandar?	#	%
What is your gender?	0	4.0
Women (Girl if child)	3	4.3
Man (Boy if child)	63	89.4
Culturally Specific Identity (e.g., Two-Spirit)	1	2.1
Transgender	0	0.0
Non-Binary	0	0.0
Questioning	1	2.1
Different Identity	1	2.1
More Than One Gender	0	0.0
Unknown	0	0.0
Total	69	100
What is your race/ethnicity?		
American Indian, Alaska Native, or Indigenous	3	4.3
Asian or Asian American	3	4.3
Black, African American or African	6	8.5
Hispanic/Latina/e/o	13	19.1
Middle Eastern or North African	0	0.0
Native Hawaiian or Pacific Islander	0	0.0
White	35	51.1
Multiple Races or Other	6	8.5
Unknown	3	4.2
Total	69	100
Where were you sleeping on the night of the Count?		
Abandoned building	1	2.1
Bus, train station, airport	0	0.0
Outdoor encampment	26	38.3
Park	6	8.5
Street or sidewalk	15	21.3
Under bridge/overpass	0	0.0
Vehicle/boat/RV	21	29.8
Other	0	0.0
Total	69	100

^{*}Several questions were asked to determine if the adult met HUD's definition of chronic homelessness which is an individual with a disability as defined in section 401(9) of the McKinney-Vento Assistance Act (42 U.S.C. 11360(9)) and who lives in a place not meant for human habitation, a safe haven, or in an emergency shelter, and has been homeless and living as described for at least 12 months* or on at least 4 separate occasions in the last 3 years, as long as the combined occasions equal at least 12 months.

Youth Age 18-24

YOUTH AGE 18-24			
DEMOGRAPHIC INFORMATION	n=	:55	
	#	%	
Are you a current or former foster youth?	5	8.3	
Are you a survivor of domestic violence?	2	2.8	
Are you a veteran?	2	2.8	
Chronically Homeless*	15	27.8	
Do you have a chronic health condition?	5	8.3	
Do you have a developmental disability?	2	2.8	
Do you have a mental health disorder?	5	8.3	
Do you have a physical disability?	2	2.8	
Do you have a substance use disorder?	11	19.5	
Do you have AIDS or an HIV related illness?	0	0.0	
Do you have any family or friends that you would like to reconnect with even if you do not currently know how to reach them?	8	13.9	
Do you receive disability benefits?	2	2.8	
Do you remember the address of the place you were living before you became homeless this time?	15	27.8	
Have you been released from jail or prison in the last 12 months?	12	22.2	
How long have you been homeless this time?			
0 to 3 months	8	13.9	
4 to 6 months	5	11.1	
7 to 11 months	3	5.6	
12 to 23 months	8	13.9	
24 to 35 months	12	22.2	
36 months or more	11	19.4	
Unknown	8	13.9	
Total	55	100	



DEMOGRAPHIC INFORMATION	YOUTH AGE 18-24 (continued)		
Now long in months have you been in this community?	n=55		
0 to 3 months 9 16.7 4 to 6 months 3 5.5 7 to 11 months 3 5.5 12 to 23 months 2 2.8 24 to 35 months or more 24 41.7 Unknown 9 16.7 Total 55 100 How many months did you stay in shelter or on the streets over the past 3 years? 11 19.4 0 to 3 months 11 19.4 4 to 6 months 0 0.0 7 to 11 months 0 0.0 12 to 23 months 3 5.6 24 to 35 months 3 5.6 24 to 35 months 3 5.6 36 months or more 11 19.4 Unknown 27 50.0 Total 55 100 How much is your monthly income? 5 8.3 No Income 3 5.6 8.3 \$501 - \$1,000 5 8.3 \$501 - \$1,000 5 8.3 What is your age? 18 33.3 What is your age?		#	%
4 to 6 months 3 5.5 7 to 11 months 3 5.5 12 to 23 months 2 2.8 24 to 35 months 5 11.1 36 months or more 24 41.7 Unknown 9 16.7 How many months did you stay in shelter or on the streets over the past 3 years? 55 0 to 3 months 11 19.4 4 to 6 months 0 0.0 7 to 11 months 0 0.0 12 to 23 months 3 5.6 24 to 35 months 3 5.6 36 months or more 11 19.4 Unknown 27 50.0 Total 55 100 How much is your monthly income? 5 8.3 No Income 30 55.6 \$1 - \$500 5 8.3 \$501 - \$1,000 3 5.6 Unknown 12 22.2 Total 55 100 Is this the first time you have been homeless? 18 33.3 What is your age? 55 100			
7 to 11 months 3 5.5 12 to 23 months 2 2.8 24 to 35 months 5 11.1 36 months or more 24 41.7 Unknown 9 16.7 Total 55 100 How many months did you stay in shelter or on the streets over the past 3 years? 0 to 3 months 11 19.4 4 to 6 months 0 0.0 7 to 11 months 0 0.0 12 to 23 months 3 5.6 24 to 35 months 3 5.6 24 to 35 months or more 11 19.4 Unknown 27 50.0 Total 55 100 How much is your monthly income? No Income 30 55.6 \$1 - \$500 5 8.3 \$501 - \$1,000 3 5.6 Unknown 12 22.2 Total 55 100 Unknown 12 22.2 Total 55 100 Is this the first			
12 to 23 months 2 2.8 24 to 35 months 5 11.1 36 months or more 24 41.7 Unknown 9 16.7 Total 55 100 How many months did you stay in shelter or on the streets over the past 3 years? 0 to 3 months 11 19.4 4 to 6 months 0 0.0 7 to 11 months 0 0.0 12 to 23 months 3 5.6 24 to 35 months 3 5.6 36 months or more 11 19.4 Unknown 27 50.0 Total 55 100 How much is your monthly income? No Income 30 55.6 \$1 - \$500 5 8.3 \$501 - \$1,000 3 5.6 \$1 - \$500 5 8.3 \$501 - \$1,000 3 5.6 Unknown 12 22.2 Total 55 100 Is this the first time you have been homeless? 18 33.3			
24 to 35 months or more 24 41.7 Unknown 9 16.7 Total 55 100 How many months did you stay in shelter or on the streets over the past 3 years? 0 to 3 months 11 19.4 4 to 6 months 0 0.0 7 to 11 months 0 0.0 12 to 23 months 3 5.6 24 to 35 months 3 5.6 36 months or more 11 19.4 Unknown 27 50.0 Total 55 100 How much is your monthly income? No Income 30 55.6 \$1 - \$500 5 8.3 \$501 - \$1,000 5 8.3 \$501 - \$1,000 3 5.6 Unknown 12 22.2 Total 55 100 Us this the first time you have been homeless? 18 33.3 What is your age? 18 33.3 What is your age? 18 0 0 18 to 24 55 100 </td <td></td> <td></td> <td></td>			
36 months or more			
Unknown 9 16.7 Total 55 100 How many months did you stay in shelter or on the streets over the past 3 years? 11 19.4 0 to 3 months 11 19.4 4 to 6 months 0 0.0 7 to 11 months 0 0.0 12 to 23 months 3 5.6 24 to 35 months 3 5.6 36 months or more 11 19.4 Unknown 27 50.0 Total 55 100 How much is your monthly income? 5 8.3 \$501 - \$1,000 5 8.3 \$501 - \$1,000 3 5.6 Unknown 12 22.2 Total 55 100 Is this the first time you have been homeless? 18 33.3 What is your age? 18 33.3 What is your age? 18 0 0 18 to 24 55 100 25 - 34 0 0 0	24 to 35 months	5	11.1
Total 55 100 How many months did you stay in shelter or on the streets over the past 3 years? 11 19.4 0 to 3 months 11 19.4 4 to 6 months 0 0.0 7 to 11 months 0 0.0 12 to 23 months 3 5.6 24 to 35 months 3 5.6 36 months or more 11 19.4 Unknown 27 50.0 Total 55 100 How much is your monthly income? 30 55.6 \$1 - \$500 5 8.3 \$501 - \$1,000 5 8.3 More than \$1,000 3 5.6 Unknown 12 22.2 Total 55 100 Is this the first time you have been homeless? 18 33.3 What is your age? 18 33.3 18 to 24 55 100 25 - 34 0 0 35 - 44 0 0 45 - 54 0	36 months or more	24	41.7
How many months did you stay in shelter or on the streets over the past 3 years? 0 to 3 months 11 19,4 4 to 6 months 0 0,0 7 to 11 months 0 0,0 12 to 23 months 3 5,6 24 to 35 months 3 5,6 36 months or more 11 19,4 Unknown 27 50,0 Total 55 100 How much is your monthly income? No Income \$1 - \$500 \$1 - \$500 \$5 8,3 \$501 - \$1,000 More than \$1,000 Unknown 12 22.2 Total Is this the first time you have been homeless? 18 to 24 55 100 25 - 34 0 0 35 - 44 0 0 45 - 54 0 0 0 65 + 0 0 0 65 + 0 0 0 0	Unknown	9	16.7
the past 3 years? 0 to 3 months 11 19.4 4 to 6 months 0 0.0 7 to 11 months 0 0.0 12 to 23 months 3 5.6 24 to 35 months 3 5.6 36 months or more 11 19.4 Unknown 27 50.0 Total How much is your monthly income? No Income 30 55.6 \$1 - \$500 5 8.3 \$501 - \$1,000 5 8.3 More than \$1,000 12 22.2 Total Is this the first time you have been homeless? 18 to 24 55 100 18 to 24 55 100 25 - 34 0 0 10 0 45 - 54 0 0 0 0 55 - 64 0 0 0 0 55 - 64 0 0 0 0 55 - 64 0 0 0 0 55 - 64 0 0 0 0	Total	55	100
4 to 6 months 0 0.0 7 to 11 months 0 0.0 12 to 23 months 3 5.6 24 to 35 months 3 5.6 36 months or more 11 19.4 Unknown 27 50.0 Total 55 100 How much is your monthly income? 30 55.6 \$1 - \$500 5 8.3 \$501 - \$1,000 5 8.3 More than \$1,000 3 5.6 Unknown 12 22.2 Total 55 100 Is this the first time you have been homeless? 18 33.3 What is your age? 18 33.3 What is your age? 55 100 25 - 34 0 0 35 - 44 0 0 45 - 54 0 0 55 - 64 0 0 65+ 0 0			
7 to 11 months 0 0.0 12 to 23 months 3 5.6 24 to 35 months 3 5.6 36 months or more 11 19.4 Unknown 27 50.0 Total 55 100 How much is your monthly income? 30 55.6 \$1 - \$500 5 8.3 \$501 - \$1,000 5 8.3 More than \$1,000 3 5.6 Unknown 12 22.2 Total 55 100 Is this the first time you have been homeless? 18 33.3 What is your age? 18 to 24 55 100 25 - 34 0 0 0 35 - 44 0 0 0 45 - 54 0 0 0 55 - 64 0 0 0 65+ 0 0 0	0 to 3 months	11	19.4
12 to 23 months 3 5.6 24 to 35 months 3 5.6 36 months or more 11 19.4 Unknown 27 50.0 Total 55 100 How much is your monthly income? 30 55.6 No Income 30 55.6 \$1 - \$500 5 8.3 More than \$1,000 3 5.6 Unknown 12 22.2 Total 55 100 Is this the first time you have been homeless? 18 33.3 What is your age? 18 to 24 55 100 25 - 34 0 0 0 35 - 44 0 0 0 45 - 54 0 0 0 55 - 64 0 0 0 65+ 0 0 0	4 to 6 months	0	0.0
24 to 35 months 3 5.6 36 months or more 11 19.4 Unknown 27 50.0 Total 55 100 How much is your monthly income? No Income 30 55.6 \$1 - \$500 5 8.3 \$501 - \$1,000 5 8.3 More than \$1,000 3 5.6 Unknown 12 22.2 Total 55 100 Is this the first time you have been homeless? 18 33.3 What is your age? 18 33.3 What is your age? 0 0 45 - 34 0 0 35 - 44 0 0 45 - 54 0 0 55 - 64 0 0 65+ 0 0	7 to 11 months	0	0.0
36 months or more 11 19.4 Unknown 27 50.0 Total 55 100 How much is your monthly income? 30 55.6 No Income 30 55.6 \$1 - \$500 5 8.3 \$501 - \$1,000 5 8.3 More than \$1,000 3 5.6 Unknown 12 22.2 Total 55 100 Is this the first time you have been homeless? 18 33.3 What is your age? 18 33.3 What is your age? 55 100 25 - 34 0 0 35 - 44 0 0 45 - 54 0 0 55 - 64 0 0 65+ 0 0	12 to 23 months	3	5.6
Unknown 27 50.0 Total 55 100 How much is your monthly income? No Income 30 55.6 \$1 - \$500 5 8.3 \$501 - \$1,000 5 8.3 More than \$1,000 3 5.6 Unknown 12 22.2 Total 55 100 Is this the first time you have been homeless? 18 33.3 What is your age? 18 33.3 What is 24 55 100 0 25 - 34 0 0 0 35 - 44 0 0 0 45 - 54 0 0 0 55 - 64 0 0 0 65+ 0 0 0	24 to 35 months	3	5.6
Total 55 100 How much is your monthly income? 30 55.6 No Income 30 55.6 \$1 - \$500 5 8.3 \$501 - \$1,000 5 8.3 More than \$1,000 3 5.6 Unknown 12 22.2 Total 55 100 Is this the first time you have been homeless? 18 33.3 What is your age? 55 100 25 - 34 0 0 35 - 44 0 0 45 - 54 0 0 55 - 64 0 0 65+ 0 0	36 months or more	11	19.4
How much is your monthly income? 30 55.6 \$1 - \$500 5 8.3 \$501 - \$1,000 5 8.3 More than \$1,000 3 5.6 Unknown 12 22.2 Total 55 100 Is this the first time you have been homeless? 18 33.3 What is your age? 55 100 25 - 34 0 0 0 35 - 44 0 0 0 45 - 54 0 0 0 55 - 64 0 0 0 65+ 0 0 0	Unknown	27	50.0
No Income 30 55.6 \$1 - \$500 5 8.3 \$501 - \$1,000 5 8.3 More than \$1,000 3 5.6 Unknown 12 22.2 Total 55 100 Is this the first time you have been homeless? 18 33.3 What is your age? 55 100 25 - 34 0 0 35 - 44 0 0 45 - 54 0 0 55 - 64 0 0 65+ 0 0	Total	55	100
\$1 - \$500	How much is your monthly income?		
\$501 - \$1,000	No Income	30	55.6
More than \$1,000 3 5.6 Unknown 12 22.2 Total 55 100 Is this the first time you have been homeless? 18 33.3 What is your age? 55 100 25 - 34 0 0 35 - 44 0 0 45 - 54 0 0 55 - 64 0 0 65+ 0 0	\$1 - \$500	5	8.3
Unknown 12 22.2 Total 55 100 Is this the first time you have been homeless? 18 33.3 What is your age? 55 100 25 - 34 0 0 35 - 44 0 0 45 - 54 0 0 55 - 64 0 0 65+ 0 0	\$501 - \$1,000	5	8.3
Total 55 100 Is this the first time you have been homeless? 18 33.3 What is your age? 55 100 25 - 34 0 0 35 - 44 0 0 45 - 54 0 0 55 - 64 0 0 65+ 0 0	More than \$1,000	3	5.6
Is this the first time you have been homeless? 18 33.3 What is your age? 55 100 25 - 34 0 0 35 - 44 0 0 45 - 54 0 0 55 - 64 0 0 65+ 0 0	Unknown	12	22.2
What is your age? 55 100 18 to 24 55 100 25 - 34 0 0 35 - 44 0 0 45 - 54 0 0 55 - 64 0 0 65+ 0 0	Total	55	100
18 to 24 55 100 25 - 34 0 0 35 - 44 0 0 45 - 54 0 0 55 - 64 0 0 65+ 0 0	Is this the first time you have been homeless?	18	33.3
25 - 34 0 0 35 - 44 0 0 45 - 54 0 0 55 - 64 0 0 65+ 0 0	What is your age?		
35 - 44 0 0 45 - 54 0 0 55 - 64 0 0 65+ 0 0	18 to 24	55	100
45 - 54 0 0 55 - 64 0 0 65+ 0 0	25 - 34	0	0
55 - 64 0 0 65+ 0 0	35 – 44	0	0
65+ 0 0	45 – 54	0	0
	55 - 64	0	0
Total 55 100	65+	0	0
	Total	55	100

DEMOGRAPHIC INFORMATION n=55 What is your gender? ** % Women (Girl if child) 14 25.5 Man (Boy if child) 40 72.7 Culturally Specific Identity (e.g., Two-Spirit) 0 0.0 Transgender 0 0.0 Non-Binary 0 0.0 Questioning 1 1.8 Different Identity 0 0.0 More Than One Gender 0 0.0 Unknown 0 0.0 What is your race/ethnicity? ** American Indian, Alaska Native, or Indigenous 0 0.0 Asian or Asian American 0 0.0 Asian or Asian American or African 0 0.0 Hispanic/Latina/e/o 28 50.9 Middle Eastern or North African 0 0.0 Native Hawaiian or Pacific Islander 0 0.0 White 25 45.5 Multiple Races or Other 0 0.0 Unknown 2 <	YOUTH AGE 18-24 (continued)		
What is your gender?	DEMOGRAPHIC INFORMATION	n=	
Women (Girl if child) 14 25.5 Man (Boy if child) 40 72.7 Culturally Specific Identity (e.g., Two-Spirit) 0 0.0 Transgender 0 0.0 Non-Binary 0 0.0 Questioning 1 1.8 Different Identity 0 0.0 More Than One Gender 0 0.0 Unknown 0 0.0 Total 55 100 What is your race/ethnicity? American Indian, Alaska Native, or Indigenous 0 0.0 Asian or Asian American 0 0.0 Black, African American or African 0 0.0 Hispanic/Latina/e/o 28 50.9 Middle Eastern or North African 0 0.0 Native Hawaiian or Pacific Islander 0 0.0 White 25 45.5 Multiple Races or Other 0 0.0 Unknown 2 3.6 Total 55 100		#	%
Man (Boy if child) 40 72.7 Culturally Specific Identity (e.g., Two-Spirit) 0 0.0 Transgender 0 0.0 Non-Binary 0 0.0 Questioning 1 1.8 Different Identity 0 0.0 More Than One Gender 0 0.0 Unknown 0 0.0 What is your race/ethnicity?			
Culturally Specific Identity (e.g., Two-Spirit) 0 0.0 Transgender 0 0.0 Non-Binary 0 0.0 Questioning 1 1.8 Different Identity 0 0.0 More Than One Gender 0 0.0 Unknown 0 0.0 What is your race/ethnicity?			
Transgender 0 0.0 Non-Binary 0 0.0 Questioning 1 1.8 Different Identity 0 0.0 More Than One Gender 0 0.0 Unknown 0 0.0 What is your race/ethnicity?			72.7
Non-Binary 0 0.0 Questioning 1 1.8 Different Identity 0 0.0 More Than One Gender 0 0.0 Unknown 0 0.0 What is your race/ethnicity?		0	0.0
Questioning 1 1.8 Different Identity 0 0.0 More Than One Gender 0 0.0 Unknown 0 0.0 What is your race/ethnicity?		0	0.0
Different Identity 0 0.0 More Than One Gender 0 0.0 Unknown 0 0.0 Total 55 100 What is your race/ethnicity?	Non-Binary	0	0.0
More Than One Gender 0 0.0 Unknown 0 0.0 Total 55 100 What is your race/ethnicity? American Indian, Alaska Native, or Indigenous 0 0.0 Asian or Asian American 0 0.0 Black, African American or African 0 0.0 Hispanic/Latina/e/o 28 50.9 Middle Eastern or North African 0 0.0 Native Hawaiian or Pacific Islander 0 0.0 White 25 45.5 Multiple Races or Other 0 0.0 Unknown 2 3.6 Total 55 100 Where were you sleeping on the night of the Count? 0 0.0 Abandoned building 0 0.0 Bus, train station, airport 0 0.0 Outdoor encampment 15 27.8 Park 5 8.3 Street or sidewalk 8 13.9 Under bridge/overpass <td< td=""><td>Questioning</td><td>1</td><td>1.8</td></td<>	Questioning	1	1.8
Unknown 0 0.0 Total 55 100 What is your race/ethnicity?	Different Identity	0	0.0
Total 55 100 What is your race/ethnicity? American Indian, Alaska Native, or Indigenous 0 0.0 Asian or Asian American 0 0.0 Black, African American or African 0 0.0 Hispanic/Latina/e/o 28 50.9 Middle Eastern or North African 0 0.0 Native Hawaiian or Pacific Islander 0 0.0 White 25 45.5 Multiple Races or Other 0 0.0 Unknown 2 3.6 Total 55 100 Where were you sleeping on the night of the Count? Abandoned building 0 0.0 Bus, train station, airport 0 0.0 Outdoor encampment 15 27.8 Park 5 8.3 Street or sidewalk 8 13.9 Under bridge/overpass 0 0.0 Vehicle/boat/RV 26 47.2 Other 1 2.8	More Than One Gender	0	0.0
What is your race/ethnicity? 0 0.0 American Indian, Alaska Native, or Indigenous 0 0.0 Asian or Asian American 0 0.0 Black, African American or African 0 0.0 Hispanic/Latina/e/o 28 50.9 Middle Eastern or North African 0 0.0 Native Hawaiian or Pacific Islander 0 0.0 White 25 45.5 Multiple Races or Other 0 0.0 Unknown 2 3.6 Total 55 100 Where were you sleeping on the night of the Count? 0 0.0 Abandoned building 0 0.0 Bus, train station, airport 0 0.0 Outdoor encampment 15 27.8 Park 5 8.3 Street or sidewalk 8 13.9 Under bridge/overpass 0 0.0 Vehicle/boat/RV 26 47.2 Other 1 2.8	Unknown	0	0.0
American Indian, Alaska Native, or Indigenous 0 0.0 Asian or Asian American 0 0.0 Black, African American or African 0 0.0 Hispanic/Latina/e/o 28 50.9 Middle Eastern or North African 0 0.0 Native Hawaiian or Pacific Islander 0 0.0 White 25 45.5 Multiple Races or Other 0 0.0 Unknown 2 3.6 Total 55 100 Where were you sleeping on the night of the Count? 0 0.0 Abandoned building 0 0.0 Bus, train station, airport 0 0.0 Outdoor encampment 15 27.8 Park 5 8.3 Street or sidewalk 8 13.9 Under bridge/overpass 0 0.0 Vehicle/boat/RV 26 47.2 Other 1 2.8	Total	55	100
Asian or Asian American 0 0.0 Black, African American or African 0 0.0 Hispanic/Latina/e/o 28 50.9 Middle Eastern or North African 0 0.0 Native Hawaiian or Pacific Islander 0 0.0 White 25 45.5 Multiple Races or Other 0 0.0 Unknown 2 3.6 Total 55 100 Where were you sleeping on the night of the Count? 0 0.0 Abandoned building 0 0.0 Bus, train station, airport 0 0.0 Outdoor encampment 15 27.8 Park 5 8.3 Street or sidewalk 8 13.9 Under bridge/overpass 0 0.0 Vehicle/boat/RV 26 47.2 Other 1 2.8	What is your race/ethnicity?		
Black, African American or African 0 0.0 Hispanic/Latina/e/o 28 50.9 Middle Eastern or North African 0 0.0 Native Hawaiian or Pacific Islander 0 0.0 White 25 45.5 Multiple Races or Other 0 0.0 Unknown 2 3.6 Total 55 100 Where were you sleeping on the night of the Count? 0 0.0 Abandoned building 0 0.0 0.0 Bus, train station, airport 0 0.0 0.0 Outdoor encampment 15 27.8 27.8 Park 5 8.3 3.3 Street or sidewalk 8 13.9 Under bridge/overpass 0 0.0 Vehicle/boat/RV 26 47.2 Other 1 2.8	American Indian, Alaska Native, or Indigenous	0	0.0
Hispanic/Latina/e/o 28 50.9 Middle Eastern or North African 0 0.0 Native Hawaiian or Pacific Islander 0 0.0 White 25 45.5 Multiple Races or Other 0 0.0 Unknown 2 3.6 Total 55 100 Where were you sleeping on the night of the Count? 0 0.0 Abandoned building 0 0.0 0.0 Bus, train station, airport 0 0.0 0.0 Outdoor encampment 15 27.8 27.8 Park 5 8.3 3.3 Street or sidewalk 8 13.9 Under bridge/overpass 0 0.0 Vehicle/boat/RV 26 47.2 Other 1 2.8	Asian or Asian American	0	0.0
Middle Eastern or North African 0 0.0 Native Hawaiian or Pacific Islander 0 0.0 White 25 45.5 Multiple Races or Other 0 0.0 Unknown 2 3.6 Total 55 100 Where were you sleeping on the night of the Count? Abandoned building 0 0.0 Bus, train station, airport 0 0.0 Outdoor encampment 15 27.8 Park 5 8.3 Street or sidewalk 8 13.9 Under bridge/overpass 0 0.0 Vehicle/boat/RV 26 47.2 Other 1 2.8	Black, African American or African	0	0.0
Native Hawaiian or Pacific Islander 0 0.0 White 25 45.5 Multiple Races or Other 0 0.0 Unknown 2 3.6 Total 55 100 Where were you sleeping on the night of the Count? Abandoned building 0 0.0 Bus, train station, airport 0 0.0 Outdoor encampment 15 27.8 Park 5 8.3 Street or sidewalk 8 13.9 Under bridge/overpass 0 0.0 Vehicle/boat/RV 26 47.2 Other 1 2.8	Hispanic/Latina/e/o	28	50.9
White 25 45.5 Multiple Races or Other 0 0.0 Unknown 2 3.6 Total 55 100 Where were you sleeping on the night of the Count? Abandoned building 0 0.0 Bus, train station, airport 0 0.0 Outdoor encampment 15 27.8 Park 5 8.3 Street or sidewalk 8 13.9 Under bridge/overpass 0 0.0 Vehicle/boat/RV 26 47.2 Other 1 2.8	Middle Eastern or North African	0	0.0
Multiple Races or Other 0 0.0 Unknown 2 3.6 Total 55 100 Where were you sleeping on the night of the Count? Abandoned building 0 0.0 Bus, train station, airport 0 0.0 Outdoor encampment 15 27.8 Park 5 8.3 Street or sidewalk 8 13.9 Under bridge/overpass 0 0.0 Vehicle/boat/RV 26 47.2 Other 1 2.8	Native Hawaiian or Pacific Islander	0	0.0
Unknown 2 3.6 Total 55 100 Where were you sleeping on the night of the Count? Abandoned building 0 0.0 Bus, train station, airport 0 0.0 Outdoor encampment 15 27.8 Park 5 8.3 Street or sidewalk 8 13.9 Under bridge/overpass 0 0.0 Vehicle/boat/RV 26 47.2 Other 1 2.8	White	25	45.5
Total 55 100 Where were you sleeping on the night of the Count? 0 0.0 Abandoned building 0 0.0 Bus, train station, airport 0 0.0 Outdoor encampment 15 27.8 Park 5 8.3 Street or sidewalk 8 13.9 Under bridge/overpass 0 0.0 Vehicle/boat/RV 26 47.2 Other 1 2.8	Multiple Races or Other	0	0.0
Where were you sleeping on the night of the Count? Abandoned building 0 0.0 Bus, train station, airport 0 0.0 Outdoor encampment 15 27.8 Park 5 8.3 Street or sidewalk 8 13.9 Under bridge/overpass 0 0.0 Vehicle/boat/RV 26 47.2 Other 1 2.8	Unknown	2	3.6
Abandoned building 0 0.0 Bus, train station, airport 0 0.0 Outdoor encampment 15 27.8 Park 5 8.3 Street or sidewalk 8 13.9 Under bridge/overpass 0 0.0 Vehicle/boat/RV 26 47.2 Other 1 2.8	Total	55	100
Bus, train station, airport 0 0.0 Outdoor encampment 15 27.8 Park 5 8.3 Street or sidewalk 8 13.9 Under bridge/overpass 0 0.0 Vehicle/boat/RV 26 47.2 Other 1 2.8	Where were you sleeping on the night of the Count?		
Outdoor encampment 15 27.8 Park 5 8.3 Street or sidewalk 8 13.9 Under bridge/overpass 0 0.0 Vehicle/boat/RV 26 47.2 Other 1 2.8	Abandoned building	0	0.0
Park 5 8.3 Street or sidewalk 8 13.9 Under bridge/overpass 0 0.0 Vehicle/boat/RV 26 47.2 Other 1 2.8	Bus, train station, airport	0	0.0
Street or sidewalk 8 13.9 Under bridge/overpass 0 0.0 Vehicle/boat/RV 26 47.2 Other 1 2.8	Outdoor encampment	15	27.8
Under bridge/overpass 0 0.0 Vehicle/boat/RV 26 47.2 Other 1 2.8	Park	5	8.3
Vehicle/boat/RV 26 47.2 Other 1 2.8	Street or sidewalk	8	13.9
Other 1 2.8	Under bridge/overpass	0	0.0
	Vehicle/boat/RV	26	47.2
Total 55 100	Other	1	2.8
	Total	55	100

^{*}Several questions were asked to determine if the adult met HUD's definition of chronic homelessness which is an individual with a disability as defined in section 401(9) of the McKinney-Vento Assistance Act (42 U.S.C. 11360(9)) and who lives in a place not meant for human habitation, a safe haven, or in an emergency shelter, and has been homeless and living as described for at least 12 months* or on at least 4 separate occasions in the last 3 years, as long as the combined occasions equal at least 12 months.



NEXT STEPS: IMPLEMENTING RECOMMENDATIONS TO END HOMELESSNESS

The Ventura County Continuum of Care (VC CoC) Board approved the following recommendations in April 2024 to prevent and end homelessness in Ventura County. These recommendations are aligned with the Ventura County Plan to Prevent and End Homelessness which was adopted by the Ventura County Board of Supervisors in December 2023. The full plan can be found on the VC CoC website here:

The following recommendations were approved by the VC CoC Board for 2024:

- Achieve functional zero with homeless veterans in 2024 in collaboration with Veteran Affairs and local veteran service providers;
- 2 Further the efforts to end homelessness among unsheltered youth with the expansion of new transitional housing programs for transitional-age-youth (18-24);
- Reduce the number of chronically homeless adults by 2024 with the addition of new permanent supportive housing units;
- Encourage each jurisdiction to review their 2024 unsheltered homeless count and align local strategies to reduce unsheltered homelessness;
- Expand the efforts of the Ventura County Continuum of Care Workgroup partnering with people with lived experience to solicit feedback and provide recommendations;
- Reduce the number of first time homeless households by expanding homelessness prevention programs and implementing diversion strategies;
- Leverage resources to prioritize or increase supportive services for housing retention.







APPENDIX A: FINDINGS FOR EACH CITY CONCERNING UNSHELTERED ADULTS

Camarillo

Total Number of Unsheltered Persons: 80
Total Unsheltered Adults: 80

	n=	:80
DEMOGRAPHIC INFORMATION	#	%
Are you a current or former foster youth?	7	8.6
Are you a survivor of domestic violence?	15	19.0
Are you a veteran?	6	6.9
Chronically Homeless*	26	32.8
Do you have a chronic health condition?	21	25.9
Do you have a developmental disability?	4	5.2
Do you have a mental health disorder?	19	24.1
Do you have a physical disability?	14	17.2
Do you have a substance use disorder?	7	8.6
Do you have AIDS or an HIV related illness?	0	0.0
Do you have any family or friends that you would like to reconnect with even if you do not currently know how to reach them?	6	6.9
Do you receive disability benefits?	8	10.3
Do you remember the address of the place you were living before you became homeless this time?	50	62.1
Have you been released from jail or prison in the last 12 months?	8	10.3
How long have you been homeless this time?		
0 to 3 months	6	6.9
4 to 6 months	12	15.5
7 to 11 months	6	6.9
12 to 23 months	8	10.3
24 to 35 months	3	3.4
36 months or more	36	44.9
Unknown	9	12.1
Total	80	100

CAMARILLO (continued)		
DEMOGRAPHIC INFORMATION		:80
How long in months have you been in this community?	#	%
How long in months have you been in this community? 0 to 3 months	1.4	17.0
	14	17.2
4 to 6 months	11	13.8
7 to 11 months	6	6.9
12 to 23 months	3	3.4
24 to 35 months	0	0.0
36 months or more	36	44.9
Unknown	11	13.8
Total	80	100
How many months did you stay in shelter or on the streets over the past 3 years?		
0 to 3 months	7	8.6
4 to 6 months	0	0.0
7 to 11 months	0	0.0
12 to 23 months	3	3.4
24 to 35 months	1	1.7
36 months or more	15	19.0
Unknown	54	67.3
Total	80	100
How much is your monthly income?		
No Income	21	25.9
\$1 - \$500	12	15.5
\$501 - \$1,000	7	8.6
More than \$1,000	26	32.8
Unknown	14	17.2
Total	80	100
Is this the first time you have been homeless?	46	56.9
What is your age?		
18 to 24	3	3.5
25 - 34	14	17.2
35 - 44	22	27.6
45 – 54	14	17.2
55 - 64	15	19.0
65+	12	15.5
Total	80	100

CAMARILLO (continued)		
DEMOGRAPHIC INFORMATION	n=80	
	#	%
What is your gender?		
Women (Girl if child)	29	36.2
Man (Boy if child)	50	62.1
Culturally Specific Identity (e.g., Two-Spirit)	0	0.0
Transgender	0	0.0
Non-Binary	0	0.0
Questioning	0	0.0
Different Identity	0	0.0
More Than One Gender	1	0.0
Unknown	1	1.7
Total	80	100
What is your race/ethnicity?		
American Indian, Alaska Native, or Indigenous	3	3.4
Asian or Asian American	3	3.4
Black, African American or African	7	8.6
Hispanic/Latina/e/o	11	13.8
Middle Eastern or North African	0	0.0
Native Hawaiian or Pacific Islander	1	1.7
White	51	63.8
Multiple Races or Other	4	5.3
Unknown	0	0.0
Total	80	100
Where were you sleeping on the night of the Count?		
Abandoned building	0	0.0
Bus, train station, airport	0	0.0
Outdoor encampment	9	10.4
Park	1	1.7
Street or sidewalk	10	12.1
Under bridge/overpass	1	1.7
Vehicle/boat/RV	58	72.4
Other	1	1.7
Total	80	100

^{*}Several questions were asked to determine if the adult met HUD's definition of chronic homelessness which is an individual with a disability as defined in section 401(9) of the McKinney-Vento Assistance Act (42 U.S.C. 11360(9)) and who lives in a place not meant for human habitation, a safe haven, or in an emergency shelter, and has been homeless and living as described for at least 12 months* or on at least 4 separate occasions in the last 3 years, as long as the combined occasions equal at least 12 months.

Fillmore

Total Number of Unsheltered Persons: 13
Total Unsheltered Adults: 13

DEMOCRAPHIC INFORMATION	n=	- 13
DEMOGRAPHIC INFORMATION	#	%
Are you a current or former foster youth?	0	0.0
Are you a survivor of domestic violence?	2	14.3
Are you a veteran?	4	28.6
Chronically Homeless*	6	42.9
Do you have a chronic health condition?	4	28.6
Do you have a developmental disability?	2	14.3
Do you have a mental health disorder?	2	14.3
Do you have a physical disability?	4	28.6
Do you have a substance use disorder?	6	42.9
Do you have AIDS or an HIV related illness?	0	0.0
Do you have any family or friends that you would like to reconnect with even if you do not currently know how to reach them?	6	42.9
Do you receive disability benefits?	4	28.6
Do you remember the address of the place you were living before you became homeless this time?	9	71.4
Have you been released from jail or prison in the last 12 months?	7	57.1
How long have you been homeless this time?		
0 to 3 months	0	0.0
4 to 6 months	4	28.6
7 to 11 months	2	14.3
12 to 23 months	0	0.0
24 to 35 months	0	0.0
36 months or more	7	57.1
Unknown	0	0.0
Total	13	100



FILLMORE (continued)		
DEMOGRAPHIC INFORMATION		:13
How long in months have you been in this community?	#	%
How long in months have you been in this community?	0	0.0
0 to 3 months	0	0.0
4 to 6 months	4	28.6
7 to 11 months	2	14.3
12 to 23 months	0	0.0
24 to 35 months	0	0.0
36 months or more	0	0.0
Unknown	7	57.1
Total	13	100
How many months did you stay in shelter or on the streets over the past 3 years?		
0 to 3 months	4	28.6
4 to 6 months	0	0.0
7 to 11 months	2	14.3
12 to 23 months	0	0.0
24 to 35 months	0	0.0
36 months or more	0	0.0
Unknown	7	57.1
Total	13	100
How much is your monthly income?		
No Income	3.7	28.6
\$1 - \$500	1.9	14.3
\$501 - \$1,000	3.7	28.6
More than \$1,000	0	0.0
Unknown	3.7	28.6
Total	13	100
Is this the first time you have been homeless?	7	57.1
What is your age?		
18 to 24	2	14.3
25 - 34	0	0.0
35 - 44	7	57.1
45 - 54	2	14.3
55 - 64	0	0.0
65+	2	14.3
Total	13	100

FILLMORE (continued)		
DEMOGRAPHIC INFORMATION		:13
	#	%
What is your gender?	_	
Women (Girl if child)	4	28.6
Man (Boy if child)	9	71.4
Culturally Specific Identity (e.g., Two-Spirit)	0	0.0
Transgender	0	0.0
Non-Binary	0	0.0
Questioning	0	0.0
Different Identity	0	0.0
More Than One Gender	0	0.0
Unknown	0	0.0
Total	13	100
What is your race/ethnicity?		
American Indian, Alaska Native, or Indigenous	0	0.0
Asian or Asian American	0	0.0
Black, African American or African	0	0.0
Hispanic/Latina/e/o	11	85.7
Middle Eastern or North African	0	0.0
Native Hawaiian or Pacific Islander	0	0.0
White	2	14.3
Multiple Races or Other	0	0.0
Unknown	0	0.0
Total	13	100
Where were you sleeping on the night of the Count?		
Abandoned building	0	0.0
Bus, train station, airport	0	0.0
Outdoor encampment	11	85.7
Park	0	0.0
Street or sidewalk	0	0.0
Under bridge/overpass	0	0.0
Vehicle/boat/RV	0	0.0
Other	2	14.3
Total	13	100

^{*}Several questions were asked to determine if the adult met HUD's definition of chronic homelessness which is an individual with a disability as defined in section 401(9) of the McKinney-Vento Assistance Act (42 U.S.C. 11360(9)) and who lives in a place not meant for human habitation, a safe haven, or in an emergency shelter, and has been homeless and living as described for at least 12 months* or on at least 4 separate occasions in the last 3 years, as long as the combined occasions equal at least 12 months.

Moorpark

Total Number of Unsheltered Persons: 5
Total Unsheltered Adults: 5
(only 2 adults were surveyed)

DEMOGRAPHIC INFORMATION	n:	=5
DEWOGRAPHIC INFORMATION	#	%
Are you a current or former foster youth?	0	0.0
Are you a survivor of domestic violence?	0	0.0
Are you a veteran?	1	50.0
Chronically Homeless*	0	0.0
Do you have a chronic health condition?	0	0.0
Do you have a developmental disability?	0	0.0
Do you have a mental health disorder?	0	0.0
Do you have a physical disability?	0	0.0
Do you have a substance use disorder?	0	0.0
Do you have AIDS or an HIV related illness?	0	0.0
Do you have any family or friends that you would like to reconnect with even if you do not currently know how to reach them?	0	0.0
Do you receive disability benefits?	0	0.0
Do you remember the address of the place you were living before you became homeless this time?	0	0.0
Have you been released from jail or prison in the last 12 months?	0	0.0
How long have you been homeless this time?		
0 to 3 months	0	0.0
4 to 6 months	0	0.0
7 to 11 months	1	50.0
12 to 23 months	0	0.0
24 to 35 months	0	0.0
36 months or more	0	0.0
Unknown	1	50.0
Total	2	100





MOORPARK (continued)		
DEMOGRAPHIC INFORMATION		=5
How long in months have you been in this community?	#	%
How long in months have you been in this community? 0 to 3 months	0	0.0
4 to 6 months		
7 to 11 months	0	0.0
	2	100
12 to 23 months	0	0.0
24 to 35 months	0	0.0
36 months or more	0	0.0
Unknown	0	0.0
Total	2	100
How many months did you stay in shelter or on the streets over the past 3 years?		
0 to 3 months	0	0.0
4 to 6 months	1	50.0
7 to 11 months	0	0.0
12 to 23 months	0	0.0
24 to 35 months	0	0.0
36 months or more	0	0.0
Unknown	1	50
Total	2	100
How much is your monthly income?		
No Income	0	0.0
\$1 - \$500	0	0.0
\$501 - \$1,000	1	50.0
More than \$1,000	1	50.0
Unknown	0	0.0
Total	2	100
Is this the first time you have been homeless?	1	50.0
What is your age?		
18 to 24	0	0.0
25 - 34	2	100
35 - 44	0	0.0
45 – 54	0	0.0
55 - 64	0	0.0
65+	0	0.0
Total	2	100

MOORPARK (continued)		
DEMOGRAPHIC INFORMATION	n=5	
	#	%
What is your gender?	-	
Women (Girl if child)	0	0.0
Man (Boy if child)	2	100
Culturally Specific Identity (e.g., Two-Spirit)	0	0.0
Transgender	0	0.0
Non-Binary	0	0.0
Questioning	0	0.0
Different Identity	0	0.0
More Than One Gender	0	0.0
Unknown	0	0.0
Total	2	100
What is your race/ethnicity?		
American Indian, Alaska Native, or Indigenous	0	0.0
Asian or Asian American	0	0.0
Black, African American or African	0	0.0
Hispanic/Latina/e/o	1	50.0
Middle Eastern or North African	0	0.0
Native Hawaiian or Pacific Islander	0	0.0
White	1	50.0
Multiple Races or Other	0	0.0
Unknown	0	0.0
Total	2	100
Where were you sleeping on the night of the Count?		
Abandoned building	0	0.0
Bus, train station, airport	0	0.0
Outdoor encampment	0	0.0
Park	0	0.0
Street or sidewalk	0	0.0
Under bridge/overpass	0	0.0
Vehicle/boat/RV	2	100
Other	0	0.0
Total	2	100

^{*}Several questions were asked to determine if the adult met HUD's definition of chronic homelessness which is an individual with a disability as defined in section 401(9) of the McKinney-Vento Assistance Act (42 U.S.C. 11360(9)) and who lives in a place not meant for human habitation, a safe haven, or in an emergency shelter, and has been homeless and living as described for at least 12 months* or on at least 4 separate occasions in the last 3 years, as long as the combined occasions equal at least 12 months.

Ojai

Total Number of Unsheltered Persons: 54
Total Unsheltered Adults: 54

n=54		:54
DEMOGRAPHIC INFORMATION	#	%
Are you a current or former foster youth?	3	6.4
Are you a survivor of domestic violence?	17	31.9
Are you a veteran?	8	14.9
Chronically Homeless*	26	48.9
Do you have a chronic health condition?	21	38.3
Do you have a developmental disability?	5	8.5
Do you have a mental health disorder?	18	34.0
Do you have a physical disability?	15	27.7
Do you have a substance use disorder?	8	14.9
Do you have AIDS or an HIV related illness?	0	0.0
Do you have any family or friends that you would like to reconnect with even if you do not currently know how to reach them?	7	12.8
Do you receive disability benefits?	8	14.9
Do you remember the address of the place you were living before you became homeless this time?	34	63.8
Have you been released from jail or prison in the last 12 months?	13	23.4
How long have you been homeless this time?		
0 to 3 months	8	14.9
4 to 6 months	7	12.8
7 to 11 months	5	8.5
12 to 23 months	5	8.5
24 to 35 months	5	8.5
36 months or more	22	42.5
Unknown	2	4.3
Total	54	100



# 12.8 How long in months have you been in this community? 0 to 3 months 4 to 6 months 1 1 2.1 12 to 23 months 1 2.1 21 to 23 months 1 1 2.1 36 months or more 28 51.0 Unknown 2 4.3 How many months did you stay in shelter or on the streets over the past 3 years? 0 to 3 months 1 2.1 12 to 23 months 2 4.3 4 to 6 months 4 to 6 months 5 1 2.1 36 months or more 28 51.0 Unknown 2 4.3 4 to 6 months 5 4 100 How many months did you stay in shelter or on the streets over the past 3 years? 10 to 3 months 2 4.3 4 to 6 months 3 6.4 5 1.2 12 to 23 months 7 12.8 24 to 35 months 7 12.8 24 to 35 months 3 6.4 36 months or more 12 21.3 Unknown 21 38.2 Total How much is your monthly income? No Income 18 34.0 \$1 - \$500 \$501 - \$1,000 \$50	OJAI (continued)		
How long in months have you been in this community? 0 to 3 months 4 to 6 months 1 to 11 12 to 23 months 7 to 11 months 1 21 12 to 23 months 7 to 12.8 24 to 35 months 1 21 36 months or more 28 51.0 Unknown Total How many months did you stay in shelter or on the streets over the past 3 years? 0 to 3 months 4 to 6 months 7 to 11 months 1 2.1 12 to 23 months 7 to 11 months 1 2.1 12 to 23 months 7 to 12.8 24 to 35 months 7 to 12.8 25 to 3 months 7 to 12.8 15 to 100 How much is your monthly income? No Income 18 34.0 Stoll - \$1.000 More than \$1,000 15 277 Unknown Total Is this the first time you have been homeless? 16 29.8 What is your age? 18 to 24 1 21 25 - 34 3 6.4 35 - 44 11 21 21.3 45 - 54 11 19.1 19.1 55 - 64 9 17.0 55 - 64 9 17.0 55 - 64 9 17.0 55 - 64 9 17.0 55 - 64 9 17.0 55 - 64 9 17.0 55 - 64 9 17.0 55 - 64	DEMOGRAPHIC INFORMATION		
0 to 3 months 7 12.8 4 to 6 months 8 14.9 7 to 11 months 1 2.1 12 to 23 months 7 12.8 24 to 35 months 1 2.1 36 months or more 28 51.0 Unknown 2 4.3 Total 54 100 How many months did you stay in shelter or on the streets over the past 3 years? 0 to 3 months 2 4.3 4 to 6 months 8 14.9 7 to 11 months 1 2.1 12 to 23 months 7 12.8 24 to 35 months 3 6.4 36 months or more 12 21.3 Unknown 21 38.2 Total 54 100 How much is your monthly income? 18 34.0 No Income 18 34.0 \$501 - \$1,000 5 8.5 More than \$1,000 15 27.7 Unknown 7 12.8 Total 54 100		#	%
4 to 6 months 8 14.9 7 to 11 months 1 2.1 12 to 23 months 7 12.8 24 to 35 months 1 2.1 36 months or more 28 51.0 Unknown 2 4.3 How many months did you stay in shelter or on the streets over the past 3 years? 100 0 to 3 months 2 4.3 4 to 6 months 8 14.9 7 to 11 months 1 2.1 12 to 23 months 7 12.8 24 to 35 months 3 6.4 36 months or more 12 21.3 Unknown 21 38.2 Total 54 100 How much is your monthly income? 18 34.0 No Income 18 34.0 \$1 - \$500 9 17.0 \$501 - \$1,000 5 8.5 More than \$1,000 15 27.7 Unknown 7 12.8 What is your age? 16 29.8 What is your age? 1 2.1 <t< td=""><td></td><td>_</td><td></td></t<>		_	
7 to 11 months 1 2.1 12 to 23 months 7 12.8 24 to 35 months 1 2.1 36 months or more 28 51.0 Unknown 2 4.3 Total 54 100 How many months did you stay in shelter or on the streets over the past 3 years? 0 to 3 months 2 4.3 4 to 6 months 8 14.9 7 to 11 months 1 2.1 12 to 23 months 7 12.8 24 to 35 months 3 6.4 36 months or more 12 21.3 Unknown 21 38.2 Unknown 21 38.2 No Income 18 34.0 \$1 - \$500 9 17.0 \$501 - \$1,000 5 8.5 More than \$1,000 15 27.7 Unknown 7 12.8 Total 54 100 Is this the first time you have been homeless? 16 29.8 What is your age? 1 2.1			
12 to 23 months 7 12.8 24 to 35 months 1 2.1 36 months or more 28 51.0 Unknown 2 4.3 Total 54 100 How many months did you stay in shelter or on the streets over the past 3 years? 0 to 3 months 2 4.3 4 to 6 months 8 14.9 7 to 11 months 1 2.1 12 to 23 months 7 12.8 24 to 35 months 3 6.4 36 months or more 12 21.3 Unknown 21 38.2 Total 54 100 How much is your monthly income? 18 34.0 \$1 - \$500 9 17.0 \$501 - \$1,000 5 8.5 More than \$1,000 15 27.7 Unknown 7 12.8 Total 54 100 Is this the first time you have been homeless? 16 29.8 What is your age? 18 21 21 18 to 24			
24 to 35 months 1 2.1 36 months or more 28 51.0 Unknown 2 4.3 Total 54 100 How many months did you stay in shelter or on the streets over the past 3 years? 0 to 3 months 2 4.3 4 to 6 months 8 14.9 7 to 11 months 1 2.1 12 to 23 months 7 12.8 24 to 35 months 3 6.4 36 months or more 12 21.3 Unknown 21 38.2 Total 54 100 How much is your monthly income? 18 34.0 \$1 - \$500 9 17.0 \$501 - \$1,000 5 8.5 More than \$1,000 15 27.7 Unknown 7 12.8 Total 54 100 Is this the first time you have been homeless? 16 29.8 What is your age? 18 21.3 21.3 18 to 24 1 2.1 21.3 45 -			
Total Tota		7	12.8
Unknown 2 4.3 Total 54 100 How many months did you stay in shelter or on the streets over the past 3 years? 0 to 3 months 2 4.3 4 to 6 months 8 14.9 7 to 11 months 1 2.1 12 to 23 months 7 12.8 24 to 35 months 3 6.4 36 months or more 12 21.3 Unknown 21 38.2 Total 54 100 How much is your monthly income? 18 34.0 No Income 18 34.0 \$1 - \$500 9 17.0 \$501 - \$1,000 5 8.5 More than \$1,000 15 27.7 Unknown 7 12.8 Total 54 100 Is this the first time you have been homeless? 16 29.8 What is your age? 1 2.1 18 to 24 1 2.1 25 - 34 3 6.4 35 - 44 12 21.3 45 - 54 11 19.1 55 - 64 9 17.0 65 + 18 34.1	24 to 35 months	1	2.1
Total 54 100 How many months did you stay in shelter or on the streets over the past 3 years? 2 4.3 0 to 3 months 2 4.3 4 to 6 months 8 14.9 7 to 11 months 1 2.1 12 to 23 months 7 12.8 24 to 35 months 3 6.4 36 months or more 12 21.3 Unknown 21 38.2 Total 54 100 How much is your monthly income? 18 34.0 \$1 - \$500 9 17.0 \$501 - \$1,000 5 8.5 More than \$1,000 15 27.7 Unknown 7 12.8 Total 54 100 Is this the first time you have been homeless? 16 29.8 What is your age? 1 2.1 25 - 34 3 6.4 35 - 44 12 21.3 45 - 54 11 19.1 19.1 19.1 19.1 19.1 19.1	36 months or more	28	51.0
How many months did you stay in shelter or on the streets over the past 3 years? 0 to 3 months 2 4.3 4 to 6 months 8 14.9 7 to 11 months 1 2.1 12 to 23 months 7 12.8 24 to 35 months 3 6.4 36 months or more 12 21.3 Unknown 21 38.2 Total 54 100 How much is your monthly income? No Income 18 34.0 \$1 - \$500 9 17.0 \$501 - \$1,000 \$501 - \$1,000 More than \$1,000 15 27.7 Unknown 7 12.8 Total 54 100 Is this the first time you have been homeless? 18 to 24 1 2.1 25 - 34 3 6.4 35 - 44 12 21.3 45 - 54 11 19.1 55 - 64 9 17.0 65+ 18 34.1	Unknown	2	4.3
the past 3 years? 0 to 3 months 2 4.3 4 to 6 months 8 14.9 7 to 11 months 1 2.1 12 to 23 months 7 12.8 24 to 35 months 3 6.4 36 months or more 12 21.3 Unknown 21 38.2 Total How much is your monthly income? No Income 18 34.0 \$1 - \$500 9 17.0 \$501 - \$1,000 \$501 - \$1,000 More than \$1,000 15 27.7 Unknown 7 12.8 Total Is this the first time you have been homeless? Nhat is your age? 18 to 24 1 2.1 25 - 34 3 6.4 35 - 44 12 21.3 45 - 54 11 19.1 55 - 64 9 17.0 65+	Total	54	100
4 to 6 months 8 14.9 7 to 11 months 1 2.1 12 to 23 months 7 12.8 24 to 35 months 3 6.4 36 months or more 12 21.3 Unknown 21 38.2 Total 54 100 How much is your monthly income? 18 34.0 No Income 18 34.0 \$1 - \$500 9 17.0 \$501 - \$1,000 5 8.5 More than \$1,000 15 27.7 Unknown 7 12.8 Total 54 100 Is this the first time you have been homeless? 16 29.8 What is your age? 1 2.1 2.1 18 to 24 1 2.1 2.1 25 - 34 3 6.4 3.5 - 44 12 21.3 45 - 54 11 19.1 19.1 19.1 19.1 19.1 19.1 19.1 19.1 19.1 19.1 19.1 19.1 19.1 19.1 19.1 <td< td=""><td></td><td></td><td></td></td<>			
7 to 11 months 1 2.1 12 to 23 months 7 12.8 24 to 35 months 3 6.4 36 months or more 12 21.3 Unknown 21 38.2 Total 54 100 How much is your monthly income? 18 34.0 No Income 18 34.0 \$1 - \$500 9 17.0 \$501 - \$1,000 5 8.5 More than \$1,000 15 27.7 Unknown 7 12.8 Total 54 100 Is this the first time you have been homeless? 16 29.8 What is your age? 1 2.1 18 to 24 1 2.1 25 - 34 3 6.4 35 - 44 12 21.3 45 - 54 11 19.1 55 - 64 9 17.0 65+ 18 34.1	0 to 3 months	2	4.3
12 to 23 months 7 12.8 24 to 35 months 3 6.4 36 months or more 12 21.3 Unknown 21 38.2 Total 54 100 How much is your monthly income? 18 34.0 No Income 18 34.0 \$1 - \$500 9 17.0 \$501 - \$1,000 5 8.5 More than \$1,000 15 27.7 Unknown 7 12.8 Total 54 100 Is this the first time you have been homeless? 16 29.8 What is your age? 18 to 24 1 2.1 25 - 34 3 6.4 35 - 44 12 21.3 45 - 54 11 19.1 55 - 64 9 17.0 65+ 18 34.1	4 to 6 months	8	14.9
24 to 35 months 3 6.4 36 months or more 12 21.3 Unknown 21 38.2 Total 54 100 How much is your monthly income? 8 18 34.0 \$1 - \$500 9 17.0 17.0 17.0 17.0 17.0 18.5 <t< td=""><td>7 to 11 months</td><td>1</td><td>2.1</td></t<>	7 to 11 months	1	2.1
36 months or more 12 21.3 Unknown 21 38.2 Total 54 100 How much is your monthly income? 18 34.0 No Income 18 34.0 \$1 - \$500 9 17.0 \$501 - \$1,000 5 8.5 More than \$1,000 15 27.7 Unknown 7 12.8 Total 54 100 Is this the first time you have been homeless? 16 29.8 What is your age? 1 2.1 25 - 34 3 6.4 35 - 44 12 21.3 45 - 54 11 19.1 55 - 64 9 17.0 65+ 18 34.1	12 to 23 months	7	12.8
Unknown 21 38.2 Total 54 100 How much is your monthly income? 18 34.0 No Income 18 34.0 \$1 - \$500 9 17.0 \$501 - \$1,000 5 8.5 More than \$1,000 15 27.7 Unknown 7 12.8 Total 54 100 Is this the first time you have been homeless? 16 29.8 What is your age? 1 2.1 25 - 34 3 6.4 35 - 44 12 21.3 45 - 54 11 19.1 55 - 64 9 17.0 65+ 18 34.1	24 to 35 months	3	6.4
Total 54 100 How much is your monthly income? 18 34.0 No Income 18 34.0 \$1 - \$500 9 17.0 \$501 - \$1,000 5 8.5 More than \$1,000 15 27.7 Unknown 7 12.8 Total 54 100 Is this the first time you have been homeless? 16 29.8 What is your age? 1 2.1 25 - 34 3 6.4 35 - 44 12 21.3 45 - 54 11 19.1 55 - 64 9 17.0 65+ 18 34.1	36 months or more	12	21.3
How much is your monthly income? 18 34.0 No Income 18 34.0 \$1 - \$500 9 17.0 \$501 - \$1,000 5 8.5 More than \$1,000 15 27.7 Unknown 7 12.8 Total 54 100 Is this the first time you have been homeless? 16 29.8 What is your age? 1 2.1 18 to 24 1 2.1 25 - 34 3 6.4 35 - 44 12 21.3 45 - 54 11 19.1 55 - 64 9 17.0 65+ 18 34.1	Unknown	21	38.2
No Income 18 34.0 \$1 - \$500 9 17.0 \$501 - \$1,000 5 8.5 More than \$1,000 15 27.7 Unknown 7 12.8 Total 54 100 Is this the first time you have been homeless? 16 29.8 What is your age? 18 to 24 1 2.1 25 - 34 3 6.4 35 - 44 12 21.3 45 - 54 11 19.1 55 - 64 9 17.0 65+ 18 34.1	Total	54	100
\$1 - \$500 9 17.0 \$501 - \$1,000 5 8.5 More than \$1,000 15 27.7 Unknown 7 12.8 Total 54 100 Is this the first time you have been homeless? 16 29.8 What is your age? 18 to 24 1 2.1 25 - 34 3 6.4 35 - 44 12 21.3 45 - 54 11 19.1 55 - 64 9 17.0 65+	How much is your monthly income?		
\$501 - \$1,000	No Income	18	34.0
More than \$1,000 15 27.7 Unknown 7 12.8 Total 54 100 Is this the first time you have been homeless? 16 29.8 What is your age? 1 2.1 25 - 34 3 6.4 35 - 44 12 21.3 45 - 54 11 19.1 55 - 64 9 17.0 65+ 18 34.1	\$1 - \$500	9	17.0
Unknown 7 12.8 Total 54 100 Is this the first time you have been homeless? 16 29.8 What is your age? 1 2.1 25 - 34 3 6.4 35 - 44 12 21.3 45 - 54 11 19.1 55 - 64 9 17.0 65+ 18 34.1	\$501 - \$1,000	5	8.5
Total 54 100 Is this the first time you have been homeless? 16 29.8 What is your age? 1 2.1 18 to 24 1 2.1 25 - 34 3 6.4 35 - 44 12 21.3 45 - 54 11 19.1 55 - 64 9 17.0 65+ 18 34.1	More than \$1,000	15	27.7
Is this the first time you have been homeless? 16 29.8 What is your age? 1 2.1 18 to 24 1 2.1 25 - 34 3 6.4 35 - 44 12 21.3 45 - 54 11 19.1 55 - 64 9 17.0 65+ 18 34.1	Unknown	7	12.8
What is your age? 1 2.1 18 to 24 1 2.1 25 - 34 3 6.4 35 - 44 12 21.3 45 - 54 11 19.1 55 - 64 9 17.0 65+ 18 34.1	Total	54	100
18 to 24 1 2.1 25 - 34 3 6.4 35 - 44 12 21.3 45 - 54 11 19.1 55 - 64 9 17.0 65+ 18 34.1	Is this the first time you have been homeless?	16	29.8
25 - 34 3 6.4 35 - 44 12 21.3 45 - 54 11 19.1 55 - 64 9 17.0 65+ 18 34.1	What is your age?		
35 - 44 12 21.3 45 - 54 11 19.1 55 - 64 9 17.0 65+ 18 34.1	18 to 24	1	2.1
45 - 54 11 19.1 55 - 64 9 17.0 65+ 18 34.1	25 - 34	3	6.4
55 - 64 9 17.0 65+ 18 34.1	35 - 44	12	21.3
65+ 18 34.1	45 - 54	11	19.1
	55 - 64	9	17.0
Total 54 100	65+	18	34.1
	Total	54	100

OJAI (continued)		
DEMOGRAPHIC INFORMATION	n=54	
	#	%
What is your gender?		
Women (Girl if child)	17	31.9
Man (Boy if child)	36	66.0
Culturally Specific Identity (e.g., Two-Spirit)	0	0.0
Transgender	0	0.0
Non-Binary	1	2.1
Questioning	0	0.0
Different Identity	0	0.0
More Than One Gender	0	0.0
Unknown	0	0.0
Total	54	100
What is your race/ethnicity?		
American Indian, Alaska Native, or Indigenous	1	2.1
Asian or Asian American	0	0.0
Black, African American or African	1	2.1
Hispanic/Latina/e/o	7	12.8
Middle Eastern or North African	0	0.0
Native Hawaiian or Pacific Islander	0	0.0
White	44	80.9
Multiple Races or Other	1	2.1
Unknown	0	0.0
Total	54	100
Where were you sleeping on the night of the Count?		
Abandoned building	2.3	4.3
Bus, train station, airport	1	2.1
Outdoor encampment	30	55.2
Park	2.3	4.3
Street or sidewalk	0	0.0
Under bridge/overpass	0	0.0
Vehicle/boat/RV	16	29.8
Other	2.3	4.3
Total	54	100

^{*}Several questions were asked to determine if the adult met HUD's definition of chronic homelessness which is an individual with a disability as defined in section 401(9) of the McKinney-Vento Assistance Act (42 U.S.C. 11360(9)) and who lives in a place not meant for human habitation, a safe haven, or in an emergency shelter, and has been homeless and living as described for at least 12 months* or on at least 4 separate occasions in the last 3 years, as long as the combined occasions equal at least 12 months.

Oxnard

Total Number of Unsheltered Persons: 433 Total Unsheltered Adults: 426

DEMOCRAPHIC INFORMATION		n=426	
DEMOGRAPHIC INFORMATION	#	%	
Are you a current or former foster youth?	21	4.9	
Are you a survivor of domestic violence?	56	13.2	
Are you a veteran?	18	4.2	
Chronically Homeless*	196	46.0	
Do you have a chronic health condition?	122	28.7	
Do you have a developmental disability?	24	5.7	
Do you have a mental health disorder?	96	22.6	
Do you have a physical disability?	87	20.4	
Do you have a substance use disorder?	150	35.1	
Do you have AIDS or an HIV related illness?	3	0.8	
Do you have any family or friends that you would like to reconnect with even if you do not currently know how to reach them?	74	17.4	
Do you receive disability benefits?	42	9.8	
Do you remember the address of the place you were living before you became homeless this time?	151	35.5	
Have you been released from jail or prison in the last 12 months?	109	25.7	
How long have you been homeless this time?			
0 to 3 months	43	10.2	
4 to 6 months	37	8.7	
7 to 11 months	19	4.5	
12 to 23 months	43	10.2	
24 to 35 months	35	8.3	
36 months or more	193	45.3	
Unknown	55	12.8	
Total	426	100	



OXNARD (continued)		
DEMOGRAPHIC INFORMATION n=426		
	#	%
How long in months have you been in this community?		
0 to 3 months	29	6.8
4 to 6 months	14	3.0
7 to 11 months	15	3.4
12 to 23 months	23	5.3
24 to 35 months	26	6.0
36 months or more	262	61.5
Unknown	57	14.0
Total	426	100
How many months did you stay in shelter or on the streets over the past 3 years?		
0 to 3 months	37	8.7
4 to 6 months	16	3.8
7 to 11 months	6	1.5
12 to 23 months	11	2.6
24 to 35 months	10	2.3
36 months or more	56	13.2
Unknown	290	67.9
Total	426	100
How much is your monthly income?		
No Income	243	57.0
\$1 - \$500	42	9.8
\$501 - \$1,000	26	6.0
More than \$1,000	45	10.6
Unknown	70	16.6
Total	426	100
Is this the first time you have been homeless?	222	52.1
What is your age?		
18 to 24	14	3.4
25 - 34	72	17.0
35 – 44	132	30.9
45 – 54	92	21.5
55 - 64	81	18.9
65+	35	8.3
Total	426	100

OXNARD (continued)		
DEMOGRAPHIC INFORMATION	n=426	
	#	%
What is your gender?		
Women (Girl if child)	114	26.8
Man (Boy if child)	299	70.1
Culturally Specific Identity (e.g., Two-Spirit)	0	0.0
Transgender	3	0.8
Non-Binary	0	0.0
Questioning	0	0.0
Different Identity	0	0.0
More Than One Gender	3	0.8
Unknown	7	1.5
Total	426	100
What is your race/ethnicity?		
American Indian, Alaska Native, or Indigenous	2	0.4
Asian or Asian American	4	1.0
Black, African American or African	14	3.2
Hispanic/Latina/e/o	218	51.3
Middle Eastern or North African	0	0.0
Native Hawaiian or Pacific Islander	4	1.0
White	105	24.6
Multiple Races or Other	79	18.5
Unknown	0	0.0
Total	426	100
Where were you sleeping on the night of the Count?		
Abandoned building	10	2.3
Bus, train station, airport	3	0.8
Outdoor encampment	111	26.0
Park	26	6.0
Street or sidewalk	154	36.2
Under bridge/overpass	2	0.4
Vehicle/boat/RV	104	24.5
Other	16	3.8
Total	426	100

^{*}Several questions were asked to determine if the adult met HUD's definition of chronic homelessness which is an individual with a disability as defined in section 401(9) of the McKinney-Vento Assistance Act (42 U.S.C. 11360(9)) and who lives in a place not meant for human habitation, a safe haven, or in an emergency shelter, and has been homeless and living as described for at least 12 months* or on at least 4 separate occasions in the last 3 years, as long as the combined occasions equal at least 12 months.

Port Hueneme

Total Number of Unsheltered Persons: 44
Total Unsheltered Adults: 44

	n=	:44
DEMOGRAPHIC INFORMATION	#	%
Are you a current or former foster youth?	2	4.0
Are you a survivor of domestic violence?	5	12.0
Are you a veteran?	2	4.0
Chronically Homeless*	23	52.0
Do you have a chronic health condition?	19	44.0
Do you have a developmental disability?	4	8.0
Do you have a mental health disorder?	11	24.0
Do you have a physical disability?	16	36.0
Do you have a substance use disorder?	16	36.0
Do you have AIDS or an HIV related illness?	0	0.0
Do you have any family or friends that you would like to reconnect with even if you do not currently know how to reach them?	5	12.0
Do you receive disability benefits?	16	36.0
Do you remember the address of the place you were living before you became homeless this time?	23	52.0
Have you been released from jail or prison in the last 12 months?	11	24.0
How long have you been homeless this time?		
0 to 3 months	3.5	8.0
4 to 6 months	3.5	8.0
7 to 11 months	3.5	8.0
12 to 23 months	3.5	8.0
24 to 35 months	2	4.0
36 months or more	21	48.0
Unknown	7	16.0
Total	44	100



PORT HUENEME (continued)		
DEMOGRAPHIC INFORMATION		:44
	#	%
How long in months have you been in this community?		
0 to 3 months	5	12.0
4 to 6 months	3.5	8.0
7 to 11 months	3.5	8.0
12 to 23 months	5	12.0
24 to 35 months	3.5	8.0
36 months or more	19	44.0
Unknown	3.5	8.0
Total	44	100
How many months did you stay in shelter or on the streets over the past 3 years?		
0 to 3 months	5	12.0
4 to 6 months	0	0.0
7 to 11 months	0	0.0
12 to 23 months	2	4.0
24 to 35 months	2	4.0
36 months or more	9	20.0
Unknown	26	60.0
Total	44	100
How much is your monthly income?		
No Income	19	44.0
\$1 - \$500	4	8.0
\$501 - \$1,000	8	16.0
More than \$1,000	9	20.0
Unknown	5	12.0
Total	44	100
Is this the first time you have been homeless?	25	56.0
What is your age?		
18 to 24	2	4.0
25 - 34	12	28.0
35 - 44	7	16.0
45 - 54	9	20.0
55 - 64	10	24.0
65+	4	8.0
Total	44	100

PORT HUENEME (continued)		
DEMOGRAPHIC INFORMATION	n=44	
	#	%
What is your gender?		
Women (Girl if child)	12	28.0
Man (Boy if child)	28	64.0
Culturally Specific Identity (e.g., Two-Spirit)	0	0.0
Transgender	0	0.0
Non-Binary	0	0.0
Questioning	0	0.0
Different Identity	0	0.0
More Than One Gender	2	4.0
Unknown	2	4.0
Total	44	100
What is your race/ethnicity?		
American Indian, Alaska Native, or Indigenous	3	8.0
Asian or Asian American	0	0.0
Black, African American or African	9	20.0
Hispanic/Latina/e/o	9	20.0
Middle Eastern or North African	0	0.0
Native Hawaiian or Pacific Islander	0	0.0
White	20	44.0
Multiple Races or Other	3	8.0
Unknown	0	0.0
Total	44	100
Where were you sleeping on the night of the Count?		
Abandoned building	2	4.0
Bus, train station, airport	0	0.0
Outdoor encampment	6	12.0
Park	0	0.0
Street or sidewalk	17	40.0
Under bridge/overpass	0	0.0
Vehicle/boat/RV	17	40.0
Other	2	4.0
Total	44	100

^{*}Several questions were asked to determine if the adult met HUD's definition of chronic homelessness which is an individual with a disability as defined in section 401(9) of the McKinney-Vento Assistance Act (42 U.S.C. 11360(9)) and who lives in a place not meant for human habitation, a safe haven, or in an emergency shelter, and has been homeless and living as described for at least 12 months* or on at least 4 separate occasions in the last 3 years, as long as the combined occasions equal at least 12 months.

Santa Paula

Total Number of Unsheltered Persons: 88
Total Unsheltered Adults: 88

DEMOCRAPHIC INFORMATION	n=	:88
DEMOGRAPHIC INFORMATION	#	%
Are you a current or former foster youth?	6	6.7
Are you a survivor of domestic violence?	6	6.7
Are you a veteran?	3	3.3
Chronically Homeless*	51	58.3
Do you have a chronic health condition?	19	21.7
Do you have a developmental disability?	7	8.3
Do you have a mental health disorder?	18	20.0
Do you have a physical disability?	18	20.0
Do you have a substance use disorder?	44	50.0
Do you have AIDS or an HIV related illness?	0	0.0
Do you have any family or friends that you would like to reconnect with even if you do not currently know how to reach them?	28	31.7
Do you receive disability benefits?	7	8.3
Do you remember the address of the place you were living before you became homeless this time?	48	55.0
Have you been released from jail or prison in the last 12 months?	22	25.0
How long have you been homeless this time?		
0 to 3 months	10	11.7
4 to 6 months	4	5.0
7 to 11 months	3	3.3
12 to 23 months	10	11.7
24 to 35 months	7	8.3
36 months or more	47	53.3
Unknown	6	6.7
Total	87**	100



SANTA PAULA (continued)		
DEMOGRAPHIC INFORMATION	n=88	
	#	%
How long in months have you been in this community?		
0 to 3 months	6	6.7
4 to 6 months	3	3.3
7 to 11 months	0	0.0
12 to 23 months	0	0.0
24 to 35 months	1	1.7
36 months or more	72	81.6
Unknown	6	6.7
Total	88	100
How many months did you stay in shelter or on the streets over the past 3 years?		
0 to 3 months	12	13.3
4 to 6 months	3	3.3
7 to 11 months	1	1.7
12 to 23 months	3	3.3
24 to 35 months	1	1.7
36 months or more	22	25.0
Unknown	46	51.7
Total	88	100
How much is your monthly income?		
No Income	45	51.7
\$1 - \$500	21	23.4
\$501 - \$1,000	7	8.3
More than \$1,000	7	8.3
Unknown	7	8.3
Total	87**	100
Is this the first time you have been homeless?	40	45.0
What is your age?		
18 to 24	4	5.0
25 - 34	18	20.0
35 - 44	7	8.3
45 - 54	31	35.0
55 - 64	22	25.0
65+	6	6.7
Total	88	100

SANTA PAULA (continued)		
DEMOGRAPHIC INFORMATION	n=88	
	#	%
What is your gender?		
Women (Girl if child)	16	18.3
Man (Boy if child)	71	80.0
Culturally Specific Identity (e.g., Two-Spirit)	0	0.0
Transgender	0	0.0
Non-Binary	0	0.0
Questioning	0	0.0
Different Identity	0	0.0
More Than One Gender	0	0.0
Unknown	1	1.7
Total	88	100
What is your race/ethnicity?		
American Indian, Alaska Native, or Indigenous	1	1.7
Asian or Asian American	0	0.0
Black, African American or African	1	1.7
Hispanic/Latina/e/o	69	78.3
Middle Eastern or North African	0	0.0
Native Hawaiian or Pacific Islander	0	0.0
White	12	13.3
Multiple Races or Other	0	0.0
Unknown	5	5.0
Total	88	100
Where were you sleeping on the night of the Count?		
Abandoned building	4	5.0
Bus, train station, airport	0	0.0
Outdoor encampment	18	20.0
Park	4	5.0
Street or sidewalk	32	36.6
Under bridge/overpass	4	5.0
Vehicle/boat/RV	19	21.7
Other	6	6.7
Total	88**	100

^{*}Several questions were asked to determine if the adult met HUD's definition of chronic homelessness which is an individual with a disability as defined in section 401(9) of the McKinney-Vento Assistance Act (42 U.S.C. 11360(9)) and who lives in a place not meant for human habitation, a safe haven, or in an emergency shelter, and has been homeless and living as described for at least 12 months* or on at least 4 separate occasions in the last 3 years, as long as the combined occasions equal at least 12 months.

**slight variance due to rounding to the nearest whole integer

Simi Valley

Total Number of Unsheltered Persons: 149
Total Unsheltered Adults: 146

DEMOCRADING INFORMATION	n=146	
DEMOGRAPHIC INFORMATION	#	%
Are you a current or former foster youth?	9	6.1
Are you a survivor of domestic violence?	29	20.2
Are you a veteran?	6	4.4
Chronically Homeless*	68	46.5
Do you have a chronic health condition?	46	31.6
Do you have a developmental disability?	10	7.0
Do you have a mental health disorder?	26	17.5
Do you have a physical disability?	38	26.3
Do you have a substance use disorder?	26	17.5
Do you have AIDS or an HIV related illness?	13	0.9
Do you have any family or friends that you would like to reconnect with even if you do not currently know how to reach them?	29	20.2
Do you receive disability benefits?	19	13.2
Do you remember the address of the place you were living before you became homeless this time?	47	32.5
Have you been released from jail or prison in the last 12 months?	22	14.9
How long have you been homeless this time?		
0 to 3 months	8	5.3
4 to 6 months	13	8.8
7 to 11 months	14	9.6
12 to 23 months	22	14.9
24 to 35 months	4	2.6
36 months or more	74	50.9
Unknown	11	7.9
Total	146	100



SIMI VALLEY (continued)		
DEMOGRAPHIC INFORMATION	n=146	
	#	%
How long in months have you been in this community?	11	70
0 to 3 months	11	7.9
4 to 6 months	6	4.4
7 to 11 months	4	2.6
12 to 23 months	6	4.4
24 to 35 months	6	4.4
36 months or more	91	62.3
Unknown	21	14.0
Total	145**	100
How many months did you stay in shelter or on the streets over the past 3 years?		
0 to 3 months	13	8.8
4 to 6 months	8	5.3
7 to 11 months	3	1.8
12 to 23 months	8	5.3
24 to 35 months	4	2.6
36 months or more	25	17.5
Unknown	85	58.7
Total	146	100
How much is your monthly income?		
No Income	59	40.4
\$1 - \$500	21	14.0
\$501 - \$1,000	14	9.6
More than \$1,000	29	20.2
Unknown	23	15.8
Total	146	100
Is this the first time you have been homeless?	67	45.6
What is your age?		
18 to 24	4	2.6
25 - 34	24	16.7
35 – 44	27	18.4
45 – 54	24	16.7
55 - 64	45	30.7
65+	22	14.9
Total	146	100

SIMI VALLEY (continued)		
DEMOGRAPHIC INFORMATION	n=146	
	#	%
What is your gender?		
Women (Girl if child)	40	27.2
Man (Boy if child)	102	70.1
Culturally Specific Identity (e.g., Two-Spirit)	0	0.0
Transgender	1.3	0.9
Non-Binary	0	0.0
Questioning	0	0.0
Different Identity	0	0.0
More Than One Gender	1.3	0.9
Unknown	1.3	0.9
Total	146	100
What is your race/ethnicity?		
American Indian, Alaska Native, or Indigenous	1	0.9
Asian or Asian American	0	0.0
Black, African American or African	4	3.5
Hispanic/Latina/e/o	20	17.5
Middle Eastern or North African	0	0.0
Native Hawaiian or Pacific Islander	1	0.9
White	79	69.3
Multiple Races or Other	5	4.4
Unknown	4	3.5
Total	114	100
Where were you sleeping on the night of the Count?		
Abandoned building	0	0.0
Bus, train station, airport	4	2.6
Outdoor encampment	36	24.6
Park	18	12.3
Street or sidewalk	22	14.9
Under bridge/overpass	6	4.4
Vehicle/boat/RV	54	36.8
Other	6	4.4
Total	146	100

^{*}Several questions were asked to determine if the adult met HUD's definition of chronic homelessness which is an individual with a disability as defined in section 401(9) of the McKinney-Vento Assistance Act (42 U.S.C. 11360(9)) and who lives in a place not meant for human habitation, a safe haven, or in an emergency shelter, and has been homeless and living as described for at least 12 months* or on at least 4 separate occasions in the last 3 years, as long as the combined occasions equal at least 12 months.

**slight variance due to rounding to the nearest whole integer

Thousand Oaks

Total Number of Unsheltered Persons: 178
Total Unsheltered Adults: 174

DEMOCRABILIC INFORMATION	n=174	
DEMOGRAPHIC INFORMATION	#	%
Are you a current or former foster youth?	7	4.3
Are you a survivor of domestic violence?	19	11.1
Are you a veteran?	6	3.4
Chronically Homeless*	64	36.8
Do you have a chronic health condition?	39	22.2
Do you have a developmental disability?	7	4.3
Do you have a mental health disorder?	34	19.7
Do you have a physical disability?	34	19.7
Do you have a substance use disorder?	34	19.7
Do you have AIDS or an HIV related illness?	2	0.9
Do you have any family or friends that you would like to reconnect with even if you do not currently know how to reach them?	18	10.3
Do you receive disability benefits?	16	9.4
Do you remember the address of the place you were living before you became homeless this time?	52	29.9
Have you been released from jail or prison in the last 12 months?	25	14.5
How long have you been homeless this time?		
0 to 3 months	9	5.1
4 to 6 months	13	7.7
7 to 11 months	10	6.0
12 to 23 months	24	13.7
24 to 35 months	24	13.7
36 months or more	76	43.5
Unknown	18	10.3
Total	174	100



THOUSAND OAKS (continued)		
DEMOGRAPHIC INFORMATION	n=174	
How long in months have you been in this community?	#	%
0 to 3 months	11	6.3
4 to 6 months	10	5.7
7 to 11 months	9	5.1
12 to 23 months	18	10.3
24 to 35 months	19	11.1
36 months or more	84	48.3
Unknown	22	12.8
Total	174	100
How many months did you stay in shelter or on the streets over the past 3 years?		
0 to 3 months	28	16.2
4 to 6 months	2	0.9
7 to 11 months	0	0.0
12 to 23 months	12	6.8
24 to 35 months	15	8.5
36 months or more	34	19.7
Unknown	83	47.9
Total	174	100
How much is your monthly income?		
No Income	88	50.4
\$1 - \$500	24	13.7
\$501 - \$1,000	16	9.4
More than \$1,000	13	7.7
Unknown	33	18.8
Total	174	100
Is this the first time you have been homeless?	64	36.8
What is your age?		
18 to 24	16	9.4
25 - 34	24	13.7
35 – 44	30	17.1
45 – 54	48	27.4
55 - 64	41	23.9
65+	15	8.5
Total	174	100

THOUSAND OAKS (continued)		
n=174 DEMOGRAPHIC INFORMATION		
	#	%
What is your gender?		
Women (Girl if child)	45	25.6
Man (Boy if child)	126	72.6
Culturally Specific Identity (e.g., Two-Spirit)	0	0.0
Transgender	0	0.0
Non-Binary	0	0.0
Questioning	0	0.0
Different Identity	0	0.0
More Than One Gender	1	0.9
Unknown	1	0.9
Total	173**	100
What is your race/ethnicity?		
American Indian, Alaska Native, or Indigenous	4	2.5
Asian or Asian American	4	2.5
Black, African American or African	11	6.5
Hispanic/Latina/e/o	49	27.9
Middle Eastern or North African	0	0.0
Native Hawaiian or Pacific Islander	1	0.8
White	90	51.6
Multiple Races or Other	10	5.7
Unknown	4	2.5
Total	173**	100
Where were you sleeping on the night of the Count?		
Abandoned building	5	2.6
Bus, train station, airport	0	0.0
Outdoor encampment	59	34.2
Park	16	9.4
Street or sidewalk	30	17.1
Under bridge/overpass	3	1.7
Vehicle/boat/RV	58	33.3
Other	3	1.7
Total	174	100

^{*}Several questions were asked to determine if the adult met HUD's definition of chronic homelessness which is an individual with a disability as defined in section 401(9) of the McKinney-Vento Assistance Act (42 U.S.C. 11360(9)) and who lives in a place not meant for human habitation, a safe haven, or in an emergency shelter, and has been homeless and living as described for at least 12 months* or on at least 4 separate occasions in the last 3 years, as long as the combined occasions equal at least 12 months.

**slight variance due to rounding to the nearest whole integer

Ventura

Total Number of Unsheltered Persons: 316
Total Unsheltered Adults: 314

DEMOGRAPHIC INFORMATION	n=	n=314		
DEMOGRAPHIC INFORMATION	#	%		
Are you a current or former foster youth?	37	11.8		
Are you a survivor of domestic violence?	67	21.4		
Are you a veteran?	12	3.7		
Chronically Homeless*	192	61.0		
Do you have a chronic health condition?	124	39.6		
Do you have a developmental disability?	30	9.6		
Do you have a mental health disorder?	104	33.2		
Do you have a physical disability?	114	36.4		
Do you have a substance use disorder?	118	37.5		
Do you have AIDS or an HIV related illness?	2	0.5		
Do you have any family or friends that you would like to reconnect with even if you do not currently know how to reach them?	55	17.6		
Do you receive disability benefits?	47	15.0		
Do you remember the address of the place you were living before you became homeless this time?	161	51.3		
Have you been released from jail or prison in the last 12 months?	64	20.3		
How long have you been homeless this time?				
0 to 3 months	20	6.4		
4 to 6 months	15	4.8		
7 to 11 months	10	3.2		
12 to 23 months	32	10.2		
24 to 35 months	27	8.6		
36 months or more	195	62.0		
Unknown	15	4.8		
Total	314	100		





VENTURA (continued)				
n=314 DEMOGRAPHIC INFORMATION				
	#	%		
How long in months have you been in this community?				
0 to 3 months	27	8.6		
4 to 6 months	8	2.7		
7 to 11 months	3	1.1		
12 to 23 months	19	5.9		
24 to 35 months	17	5.3		
36 months or more	215	68.4		
Unknown	25	8.0		
Total	314	100		
How many months did you stay in shelter or on the streets over the past 3 years?				
0 to 3 months	35	11.2		
4 to 6 months	12	3.7		
7 to 11 months	7	2.1		
12 to 23 months	10	3.2		
24 to 35 months	8	2.7		
36 months or more	101	32.1		
Unknown	141	45.0		
Total	314	100		
How much is your monthly income?				
No Income	170	54.0		
\$1 - \$500	19	5.9		
\$501 - \$1,000	33	10.7		
More than \$1,000	59	18.7		
Unknown	33	10.7		
Total	314	100		
Is this the first time you have been homeless?	116	36.9		
What is your age?				
18 to 24	7	2.1		
25 - 34	44	13.9		
35 – 44	57	18.2		
45 – 54	77	24.6		
55 - 64	106	33.7		
65+	23	7.5		
Total	314	100		

VENTURA (continued)			
n=314 DEMOGRAPHIC INFORMATION			
	#	%	
What is your gender?			
Women (Girl if child)	99	31.6	
Man (Boy if child)	211	67.4	
Culturally Specific Identity (e.g., Two-Spirit)	0	0.0	
Transgender	2	0.5	
Non-Binary	0	0.0	
Questioning	0	0.0	
Different Identity	0	0.0	
More Than One Gender	0	0.0	
Unknown	2	0.5	
Total	314	100	
What is your race/ethnicity?			
American Indian, Alaska Native, or Indigenous	7	3.5	
Asian or Asian American	0	0.0	
Black, African American or African	9	4.5	
Hispanic/Latina/e/o	47	23.5	
Middle Eastern or North African	1	0.5	
Native Hawaiian or Pacific Islander	1	0.5	
White	104	52.0	
Multiple Races or Other	21	10.5	
Unknown	10	5.0	
Total	200	100	
Where were you sleeping on the night of the Count?			
Abandoned building	8	2.7	
Bus, train station, airport	3	1.1	
Outdoor encampment	130	41.2	
Park	19	5.9	
Street or sidewalk	61	19.3	
Under bridge/overpass	7	2.1	
Vehicle/boat/RV	63	20.2	
Other	23	7.5	
Total	314	100	

^{*}Several questions were asked to determine if the adult met HUD's definition of chronic homelessness which is an individual with a disability as defined in section 401(9) of the McKinney-Vento Assistance Act (42 U.S.C. 11360(9)) and who lives in a place not meant for human habitation, a safe haven, or in an emergency shelter, and has been homeless and living as described for at least 12 months* or on at least 4 separate occasions in the last 3 years, as long as the combined occasions equal at least 12 months.

County Unincorporated

Total Number of Unsheltered Persons: 71
Total Unsheltered Adults: 71

DEMOCRABLIIC INFORMATION	n=	- 71
DEMOGRAPHIC INFORMATION	#	%
Are you a current or former foster youth?	1	2.0
Are you a survivor of domestic violence?	17	23.5
Are you a veteran?	4	5.9
Chronically Homeless*	43	60.8
Do you have a chronic health condition?	25	35.3
Do you have a developmental disability?	8	11.8
Do you have a mental health disorder?	22	31.4
Do you have a physical disability?	11	15.7
Do you have a substance use disorder?	26	37.2
Do you have AIDS or an HIV related illness?	1	2.0
Do you have any family or friends that you would like to reconnect with even if you do not currently know how to reach them?	12	17.6
Do you receive disability benefits?	8	11.8
Do you remember the address of the place you were living before you became homeless this time?	39	54.9
Have you been released from jail or prison in the last 12 months?	15	21.6
How long have you been homeless this time?		
0 to 3 months	1	2.0
4 to 6 months	0	0.0
7 to 11 months	4	5.9
12 to 23 months	6	7.8
24 to 35 months	11	15.7
36 months or more	43	60.8
Unknown	6	7.8
Total	71	100



COUNTY UNINCORPORATED (continued)				
n=71 DEMOGRAPHIC INFORMATION				
How long in growths have you have in this community?	#	%		
How long in months have you been in this community?		0.0		
0 to 3 months	0	0.0		
4 to 6 months	6	7.8		
7 to 11 months	4	5.9		
12 to 23 months	8	11.8		
24 to 35 months	3	3.9		
36 months or more	43	60.8		
Unknown	7	9.8		
Total	71	100		
How many months did you stay in shelter or on the streets over the past 3 years?				
0 to 3 months	6	7.8		
4 to 6 months	3	3.9		
7 to 11 months	0	0.0		
12 to 23 months	0	0.0		
24 to 35 months	3	3.9		
36 months or more	15	21.6		
Unknown	44	62.8		
Total	71	100		
How much is your monthly income?				
No Income	29	41.2		
\$1 - \$500	4	5.9		
\$501 - \$1,000	14	19.6		
More than \$1,000	10	13.7		
Unknown	14	19.6		
Total	71	100		
Is this the first time you have been homeless?	35	51.0		
What is your age?				
18 to 24	3	3.9		
25 - 34	14	19.6		
35 – 44	15	21.6		
45 – 54	18	25.5		
55 - 64	14	19.6		
65+	7	9.8		
Total	71	100		

COUNTY UNINCORPORATED (continued)				
n=71 DEMOGRAPHIC INFORMATION				
What is your sonday?	#	%		
What is your gender?	00	01.4		
Women (Girl if child)	22	31.4		
Man (Boy if child)	46	64.6		
Culturally Specific Identity (e.g., Two-Spirit)	0	0.0		
Transgender	0	0.0		
Non-Binary	0	0.0		
Questioning	0	0.0		
Different Identity	0	0.0		
More Than One Gender	1	2.0		
Unknown	1	2.0		
Total	70**	100		
What is your race/ethnicity?				
American Indian, Alaska Native, or Indigenous	4	5.7		
Asian or Asian American	0	0.0		
Black, African American or African	1	1.9		
Hispanic/Latina/e/o	35	49.0		
Middle Eastern or North African	0	0.0		
Native Hawaiian or Pacific Islander	0	0.0		
White	24	34.0		
Multiple Races or Other	7	9.4		
Unknown	0	0.0		
Total	71	100		
Where were you sleeping on the night of the Count?				
Abandoned building	0	0.0		
Bus, train station, airport	0	0.0		
Outdoor encampment	40	56.9		
Park	3	3.9		
Street or sidewalk	3	3.9		
Under bridge/overpass	3	3.9		
Vehicle/boat/RV	21	29.4		
Other	1	2.0		
Total	71	100		

^{*}Several questions were asked to determine if the adult met HUD's definition of chronic homelessness which is an individual with a disability as defined in section 401(9) of the McKinney-Vento Assistance Act (42 U.S.C. 11360(9)) and who lives in a place not meant for human habitation, a safe haven, or in an emergency shelter, and has been homeless and living as described for at least 12 months* or on at least 4 separate occasions in the last 3 years, as long as the combined occasions equal at least 12 months.

**slight variance due to rounding to the nearest whole integer



APPENDIX B: SHELTERED REPORT FOR ALL EMERGENCY SHELTER, SAFE HAVEN AND TRANSITIONAL HOUSING PROGRAMS

Families with Children

	EMERGENCY SHELTER 56 Households		TRANSITION 52 Hou	AL HOUSING seholds
GENDER	#	%	#	%
Male	79	40	85	63
Female	118	60	50	37
Culturally Specific Identity	0	0	0	0
Transgender	0	0	0	0
Non Binary	0	0	0	0
Questioning	0	0	0	0
Different Identity	0	0	0	0
More than one Gender	0	0	0	0
Total Persons	197		135	
AGE				
Under age 18	113	57	77	57
18-24 (TAY)	17	9	7	5
25-34	32	16	32	24
35-44	28	14	17	13
45-54	6	3	1	1
55-64	0	0	0	0
65 +	1	1	1	1



FAMILI	ES WITH	CHILDREN	(continued)
---------------	----------------	-----------------	-------------

		CY SHELTER seholds	R TRANSITIONAL HOU 52 Households	
RACE	#	%	#	%
American Indian, Alaska Native, or Indigenous	2	1	0	0
American Indian, Alaska Native, or Indigenous & Hispanic Latino	0	0	0	0
Asian or Asian American	3	2	1	1
Asian or Asian American & Hispanic/ Latina/e/o	0	0	0	0
Black, African American, or African	11	6	7	5
Black, African American, or African & Hispanic/Latina/e/o	0	0	2	1
Hispanic/Latina/e/o	38	19	68	50
Middle Eastern or North African	0	0	0	0
Middle Eastern or North African & Hispanic/Latina/e/o	0	0	0	0
Native Hawaiian or Pacific Islander	0	0	0	0
Native Hawaiian or Pacific Islander & Hispanic/Latina/e/o	6	3	6	4
White	25	13	51	38
White & Hispanic/Latina/e/o	102	52	0	0
Multi-Racial & Hispanic/Latina/e/o	4	2	0	0
Multi-Racial (not Hispanic/Latina/e/o)	6	3	0	0
DISABLED/CHRONICALLY HOMELESS FAMILIES				
Total	24	12	0	0

The number of homeless families with children in Emergency Shelters and Transitional Housing increased from 69 households in 2023 to 108 households sheltered in 2024. This data includes families staying in non-congregate shelters through motel voucher programs and those in domestic violence shelters.

APPENDIX B

Adult Only Households

	EMERGENCY SHELTER		TRANSITION	AL HOUSING
GENDER	#	%	#	%
Male	198	36	5	13
Female	342	63	32	84
Culturally Specific Identity	0	0	0	0
Transgender	1	0	0	0
Non Binary	1	0	1	3
Questioning	0	0	0	0
Different Identity	0	0	0	0
More than one Gender	5	1	0	0
Total Persons	547		38	
AGE				
18-24 (TAY)	24	4	1	3
25-34	47	9	4	11
35-44	68	12	10	26
45-54	141	26	5	13
55-64	167	31	10	26
65 +	100	18	8	21



ADULT ONLY HOUSEHOLDS (continued)

	EMERGENCY SHELTER TRANSITIONAL HOUSING			
RACE	#	%	#	%
American Indian, Alaska Native, or Indigenous	11	2	6	16
American Indian, Alaska Native, or Indigenous & Hispanic Latino	4	1	0	0
Asian or Asian American	5	1	1	3
Asian or Asian American & Hispanic/ Latina/e/o	3	1	0	0
Black, African American, or African	42	8	7	18
Black, African American, or African & Hispanic/Latina/e/o	1	0	0	0
Hispanic/Latina/e/o	40	7	0	0
Middle Eastern or North African	0	0	0	0
Middle Eastern or North African & Hispanic/Latina/e/o	0	0	0	0
Native Hawaiian or Pacific Islander	1	0	0	0
Native Hawaiian or Pacific Islander & Hispanic/Latina/e/o	0	0	0	0
White	239	44	18	47
White & Hispanic/Latina/e/o	188	34	3	8
Multi-Racial & Hispanic/Latina/e/o	4	1	2	5
Multi-Racial (not Hispanic/Latina/e/o)	9	2	1	3
DISABLED/CHRONICALLY HOMELESS FAMILIES				
Total	340	62	1	0

There has been an increase in the number of single adults in Emergency Shelter and Transitional Housing, from 583 in 2023 to 584 in 2024, as non-congregate shelters have been operating through Project Roomkey motels and Non congregate motel vouchers funded by State Homeless Housing Assistance and Prevention Funding. Project Roomkey has been supported through FEMA funding for those who were unsheltered and highly vulnerable to COVID-19, including seniors 65 & older and those with serious health conditions.

Veteran Households*

	EMERGENO 22 Hou	CY SHELTER seholds		AL HOUSING seholds
GENDER	#	%	#	%
Male	18	82	16	100
Female	4	18	0	0
Culturally Specific Identity	0	0	0	0
Transgender	0	0	0	0
Non Binary	0	0	0	0
Questioning	0	0	0	0
Different Identity	0	0	0	0
More than one Gender	0	0	0	0
Total Persons	22		16	
RACE				
American Indian, Alaska Native, or Indigenous	1	5	0	0
American Indian, Alaska Native, or Indigenous & Hispanic Latino	0	0	0	0
Asian or Asian American	0	0	0	0
Asian or Asian American & Hispanic/ Latina/e/o	1	5	0	0
Black, African American, or African	2	9	1	6
Black, African American, or African & Hispanic/Latina/e/o	1	5	0	0
Hispanic/Latina/e/o	1	5	0	0
Middle Eastern or North African	0	0	0	0
Middle Eastern or North African & Hispanic/Latina/e/o	0	0	0	0
Native Hawaiian or Pacific Islander	0	0	0	0
Native Hawaiian or Pacific Islander & Hispanic/Latina/e/o	0	0	0	0
White	16	73	12	75
White & Hispanic/Latina/e/o	0	0	2	13
Multi-Racial & Hispanic/Latina/e/o	0	0	1	6
Multi-Racial (not Hispanic/Latina/e/o)	0	0	0	0
DISABLED/CHRONICALLY HOMELESS FAMILIES				
Total	21	95	0	0

^{*}This chart shows a subpopulation from the single adults' category.

This data includes veterans staying in non-congregate shelters through motel voucher programs including Project Roomkey, and Veteran Transitional Housing.

Unaccompanied Transitional Age Youth 18-24*

	EMERGENCY SHELTER 24 Households		TRANSITIONAL HOUSING 1 Households	
GENDER	#	%	#	%
Male	12	50	1	100
Female	8	33	0	0
Culturally Specific Identity	0	0	0	0
Transgender	1	4	0	0
Non Binary	0	0	0	0
Questioning	3	13	0	0
Different Identity	0	0	0	0
More than one Gender	0	0	0	0
Total Persons	24		1	
RACE				
American Indian, Alaska Native, or Indigenous	0	0	0	0
American Indian, Alaska Native, or Indigenous & Hispanic Latino	0	0	0	0
Asian or Asian American	0	0	0	0
Asian or Asian American & Hispanic/ Latina/e/o	1	4	0	0
Black, African American, or African	2	8	0	0
Black, African American, or African & Hispanic/Latina/e/o	0	0	0	0
Hispanic/Latina/e/o	4	17	0	0
Middle Eastern or North African	0	0	0	0
Middle Eastern or North African & Hispanic/Latina/e/o	0	0	0	0
Native Hawaiian or Pacific Islander	0	0	0	0
Native Hawaiian or Pacific Islander & Hispanic/Latina/e/o	0	0	0	0
White	6	25	0	0
White & Hispanic/Latina/e/o	9	38	0	0
Multi-Racial & Hispanic/Latina/e/o	0	0	0	0
Multi-Racial (not Hispanic/Latina/e/o)	2	8	1	100
DISABLED/CHRONICALLY HOMELESS FAMILIES				
Total	2	0.09	0	0

APPENDIX B

Homeless Subpopulations

	EMERGENO	CY SHELTER	TRANSITION	AL HOUSING
	#	%	#	%
Adults with a Serious Mental Illness	164	51	3	60
Adults with a Substance Use Disorder	67	21	1	20
Adults with HIV/AIDS	7	3	0	0
Survivors of Domestic Violence	84	25	1	20
Total Single Adults	322		5	







APPENDIX C: HOUSING INVENTORY CHART

Emergency Shelter and Safe Haven Housing Inventory

PROJECT TYPE	ORGANIZATION NAME	PROJECT NAME	TARGET POPULATION	INVENTORY TYPE	BED TYPE	YEAR- ROUND BEDS	TOTAL SEASONAL BEDS	PIT COUNT	TOTAL BEDS	UTILIZATION RATE %
ES	County of Ventura Executive Office (CEO)	County of Ventura - PRK Motel Voucher	N/A	Current	Facility- based beds	143	0	141	143	99
ES	Human Services Agency	Human Services Agency, HHAP Family Emergency Shelter	N/A	Current	Facility- based beds	6	0	6	6	100
ES	Interface Children & Family Services	Interface - Basic Center Program- Emergency Shelter	TAY	Current	Facility- based beds	6	0	1	6	17
ES	Kingdom Center	Kingdom Center- Rose Emergency Shelter	N/A	Current	Facility- based beds	31	0	31	31	100
ES	Mercy House	Mercy House - Non-Congregate Emergency Shelter	N/A	Current	Facility- based beds	35	0	35	35	100
ES	Mercy House	Mercy House - Oxnard Navigation Center	N/A	Current	Facility- based beds	110	0	106	110	96
ES	Mercy House	Mercy House - The ARCH at Ventura	N/A	Current	Facility- based beds	55	0	53	55	96
ES	National Health Foundation	National Health Foundation Recuperative Care Center	N/A	Current	Facility- based beds	38	0	32	38	84
ES	Salvation Army	Salvation Army - ESG Emergency Shelter	N/A	Current	Facility- based beds	12	0	9	12	75
ES	SPIRIT of Santa Paula	SPIRIT of Santa Paula - Harvard Navigation Center	N/A	Current	Facility- based beds	49	0	49	49	100
ES	Ventura County Behavioral Health	Ventura County Behavioral Health - Harvard Place	N/A	Current	Facility- based beds	12	0	11	12	92
ES	z*Coalition for Family Harmony	z*Coalition for Family Harmony Emergency Shelter	DV	Current	Facility- based beds	56	0	4	56	7
ES	z*ICFS	z*ICFS - RESST Men's Human Trafficking (HT) Shelter	DV	Current	Facility- based beds	3	0	1	3	33
ES	z*ICFS	z*ICFS Heart Human Trafficking Shelter	DV	Current	Facility- based beds	6	0	2	6	33

Emergency Shelter and Safe Haven Housing Inventory (continued)

PROJECT TYPE	ORGANIZATION NAME	PROJECT NAME	TARGET POPULATION	INVENTORY TYPE	BED TYPE	YEAR- ROUND BEDS	TOTAL SEASONAL BEDS	PIT COUNT	TOTAL BEDS	UTILIZATION RATE %
ES	z*ICFS	z*ICFS Safe Haven Emergency Shelter	DV	Current	Facility- based beds	15	0	2	15	13
ES	z*ICFS	z*ICFS Safe Journey Transitional Shelter	DV	Current	Facility- based beds	11	0	6	11	55
ES	z*Lighthouse Women and Children	z*Lighthouse Women and Children-Safe Harbor Shelter	N/A	Current	Facility- based beds	36	0	33	36	92
ES	z*0jai Valley	z*0jai Valley Family Shelter	N/A	Current	Facility- based beds	10	0	4	10	40
ES	z*Sarah's House	z*Sarah's House Maternity Home	N/A	Current	Facility- based beds	10	0	1	10	10
ES	z*Ventura County Rescue Mission	z*Ventura County Rescue Mission, Emergency Shelter	N/A	Current	Facility- based beds	54	0	40	54	74
ES	Human Services Agency	Human Services Agency, Bringing Families Home ES	N/A	Current	Other beds	65	0	23	65	35
ES	Human Services Agency	Human Services Agency, HDAP ES	N/A	Current	Other beds	50	0	29	50	58
ES	Interface Children & Family Services	Interface - HHAP TAY Project Sanctuary	TAY	Current	Other beds	30	0	3	30	10
ES	Samaritan Center	z*Samaritan Center - PADS Warming Shelter	N/A	Current	Other beds	0	15	10	15	67
ES	City of Camarillo	City of Camarillo - Motel Voucher Program	N/A	Current	Voucher beds	30	0	9	30	30
ES	City Of Oxnard	City of Oxnard - Fifth and Harbor Encampment Emergency Shelter	N/A	Current	Voucher beds	46	0	12	46	26
ES	City Of Oxnard	City of Oxnard - McWane Encampment Emergency Shelter	N/A	Current	Voucher beds	40	0	30	40	75
ES	CSU Channel Islands	CSU Channel Islands - TAY Emergency Shelter Program	TAY	Current	Voucher beds	40	0	1	40	3

Emergency Shelter and Safe Haven Housing Inventory (continued)

PROJECT TYPE	ORGANIZATION NAME	PROJECT NAME	TARGET POPULATION	INVENTORY TYPE	BED TYPE	YEAR- ROUND BEDS	TOTAL SEASONAL BEDS	PIT COUNT	TOTAL BEDS	UTILIZATION RATE %
ES	Human Services Agency	Human Services Agency, CHSP ES	N/A	Current	Voucher beds	48	0	10	48	21
ES	Interface Children & Family Services	Interface - HHAP TAY Emergency Shelter	TAY	Current	Voucher beds	13	0	0	13	0
ES	Shelter Care Resources	Shelter Care Resources - Motel Voucher Program	N/A	Current	Voucher beds	13	0	6	13	46
ES	Ventura County Behavioral Health	Ventura County Behavioral Health - TAY Low Barrier Emergency Shelter	TAY	Current	Voucher beds	6	0	0	6	0
ES	Turning Point	Turning Point, Our Place Safe Haven Expansion	N/A	Current	Facility- based beds	4	0	1	4	25
SH	Turning Point	Turning Point, Our Place Safe Haven	N/A	Current	Facility- based beds	10	0	8	10	80
Note: Per l	HUD, DV providers are i	not included in the Util	ization Rate		Subtotal:	1093	35	709	1128	63

LEGEND

Not in HMIS

Domestic Violence Program

New Program 2024

In HMIS

Populations: DV - Domestic Violence, **TAY** - Transitional Age Youth (18-24),

 ${\bf N/A}$ - Not applicable

Project Type: ES - Emergency Shelter, SH - Safe Haven



Transitional Housing Inventory

PROJECT TYPE	ORGANIZATION NAME	PROJECT NAME	TARGET POPULATION	INVENTORY TYPE	BED TYPE	YEAR- ROUND BEDS	TOTAL SEASONAL BEDS	PIT COUNT	TOTAL BEDS	UTILIZATION RATE %
TH	Kingdom Center	Kingdom Center - Rose Transitional Housing	N/A	Current	Facility- based beds	10	0	3	10	30
TH	RAIN	RAIN Transitional Living Center	N/A	Current	Facility- based beds	26	0	25	26	96
TH	Salvation Army	Salvation Army - VA GPD	N/A	Current	Facility- based beds	5	0	3	5	60
TH	Turning Point	Turning Point, Vet TH	N/A	Current	Facility- based beds	15	0	13	15	87
TH	z*Lighthouse Women and Children	z*Lighthouse Women and Children - Transitional Living	N/A	Current	Facility- based beds	15	0	9	15	60
TH	z*Tender Life Maternity Home	z*Tender Life Maternity Home - TH	N/A	Current	Facility- based beds	20	0	16	20	80
TH	z*The City Center	z*The City Center - Transitional Living Center	N/A	Current	Facility- based beds	87	0	87	87	100
TH	z*Ventura County Rescue Mission	z*Rescue Mission - Transitional Housing	N/A	Current	Facility- based beds	20	0	16	20	80
TH	z*Coalition for Family Harmony	z*Coalition for Family Harmony - Transitional	DV	Current	Other beds	57	0	57	57	100
Note: Per I	HUD, DV providers are i	not included in the Util	ization Rate		Subtotal:	255	0	229	255	87
				LEGEND						
	Not in HMIS			Populations:	DV - Domestic		Y - Transition	al Age You	th (18-24),	
	Domestic Violence P	rogram			N/A - Not app	licable				
	New Program 2024									

Not in HMIS	Populations: DV - Domestic Violence, TAY - Transitional Age Youth (18-24),
Domestic Violence Program	N/A - Not applicable
New Program 2024	Droiget Tune: TU Transitional Housing
In HMIS	Project Type: TH - Transitional Housing

PROJECT TYPE	ORGANIZATION NAME	PROJECT NAME	TARGET POPULATION	INVENTORY TYPE	BED TYPE	YEAR- ROUND BEDS	TOTAL SEASONAL BEDS	PIT COUNT	TOTAL BEDS	UTILIZATION RATE %
ОРН	City of San Buenaventura Housing Authority - Assisted Housing	z*City San Buenaventura - Willet Ranch	N/A	Current	Facility- based beds	48	N/A	48	48	100
ОРН	City of Santa Paula Housing Authority	City of Santa Paula Housing Authority - Citricos de Santa Paula	N/A	Current	Facility- based beds	5	N/A	5	5	100
OPH	Many Mansions	Many Mansions, Ormond Beach Villas - PH	N/A	Current	Facility- based beds	14	N/A	10	14	71
ОРН	Turning Point	z* Turning Point Foundation - Villa Calleguas	N/A	Current	Facility- based beds	22	N/A	22	22	100
ОРН	Ventura County Behavioral Health	z*Ventura County Behavioral Health - Castillo Del Sol	N/A	Current	Facility- based beds	17	N/A	17	17	100
ОРН	City of San Buenaventura Housing Authority - Assisted Housing	City of San Buenaventura Housing Authority - Assisted Housing - Mainstream Vouchers	N/A	Current	Voucher beds	89	N/A	45	89	51
ОРН	City of San Buenaventura Housing Authority - Assisted Housing	z*City of San Buenaventura Housing Authority - EHV	N/A	Current	Voucher beds	62	N/A	36	62	58
ОРН	z*Area Housing Authority of the County of Ventura	z*Area Housing Authority - EHV	N/A	Current	Voucher beds	77	N/A	54	77	70
ОРН	z*City of Oxnard Housing Authority	z*City of Oxnard Housing Authority - EHV	N/A	Current	Voucher beds	46	N/A	46	46	100
ОРН	z*City of Oxnard Housing Authority	z*City of Oxnard Housing Authority - Homeless Vouchers	N/A	Current	Voucher beds	120	N/A	112	120	93
ОРН	z*City of Oxnard Housing Authority	z*City of Oxnard Housing Authority - Mainstream Vouchers	N/A	Current	Voucher beds	40	N/A	13	40	33
PSH	City of San Buenaventura Housing Authority - Community Services	City of San Buenaventura Housing Authority Community Services - El Portal	N/A	Current	Facility- based beds	14	N/A	14	14	100

PROJECT TYPE	ORGANIZATION NAME	PROJECT NAME	TARGET POPULATION	INVENTORY TYPE	BED TYPE	YEAR- ROUND BEDS	TOTAL SEASONAL BEDS	PIT COUNT	TOTAL BEDS	UTILIZATION RATE %
PSH	Many Mansions	Many Mansions, Casa de Paz	N/A	Current	Facility- based beds	17	N/A	17	17	100
PSH	Many Mansions	Many Mansions, D Street	TAY	Current	Facility- based beds	5	N/A	5	5	100
PSH	Many Mansions	Many Mansions, D Street - MHSA Only Units	TAY	Current	Facility- based beds	2	N/A	2	2	100
PSH	Many Mansions	Many Mansions, Esseff Village	N/A	Current	Facility- based beds	20	N/A	20	20	100
PSH	Many Mansions	Many Mansions, Hillcrest MHSA Units	N/A	Current	Facility- based beds	19	N/A	19	19	100
PSH	Many Mansions	Many Mansions, Hillcrest Villas	N/A	Current	Facility- based beds	31	N/A	31	31	100
PSH	Many Mansions	Many Mansions, La Rahada - MHSA Only Units	N/A	Current	Facility- based beds	10	N/A	10	10	100
PSH	Many Mansions	Many Mansions, Mountain View	N/A	Current	Facility- based beds	8	N/A	8	8	100
PSH	Many Mansions	Many Mansions, Ormond Beach Villas - PSH	N/A	Current	Facility- based beds	8	N/A	7	8	88
PSH	Many Mansions	Many Mansions, Peppertree	N/A	Current	Facility- based beds	22	N/A	22	22	100
PSH	Many Mansions	Many Mansions, Richmond Terrace	N/A	Current	Facility- based beds	14	N/A	14	14	100
PSH	Turning Point	Turning Point, Stephenson's Place	N/A	Current	Facility- based beds	10	N/A	10	10	100
PSH	Turning Point	Turning Point, Wooley House I - PSH	N/A	Current	Facility- based beds	7	N/A	4	7	57
PSH	Turning Point	Turning Point, Wooley House Permanent II	N/A	Current	Facility- based beds	8	N/A	5	8	63
PSH	Ventura County Behavioral Health	Ventura County Behavioral Health - Snapdragon Phase II PSH	N/A	Current	Facility- based beds	26	N/A	26	26	100

PROJECT TYPE	ORGANIZATION NAME	PROJECT NAME	TARGET POPULATION	INVENTORY TYPE	BED TYPE	YEAR- ROUND BEDS	TOTAL SEASONAL BEDS	PIT COUNT	TOTAL BEDS	UTILIZATION RATE %
PSH	Ventura County Behavioral Health	z*Ventura County Behavioral Health El Patio	N/A	Current	Facility- based beds	16	N/A	16	16	100
PSH	Ventura County Behavioral Health	z*Ventura County Behavioral Health - La Rahada	N/A	Current	Facility- based beds	3	N/A	3	3	100
PSH	Ventura County Behavioral Health- Paseo De Luz	Ventura County Behavioral Health- Paseo De Luz	N/A	Current	Facility- based beds	24	N/A	23	24	96
PSH	z*River Community Church	z*River Community Church - Project SHORE-WAV	N/A	Current	Facility- based beds	28	N/A	28	28	100
PSH	Salvation Army	Salvation Army - PSH	N/A	Current	Other beds	8	N/A	7	8	88
PSH	Ventura County Behavioral Health	Ventura County Behavioral Health, Oxnard Consolidated CoC	N/A	Current	Other beds	35	N/A	35	35	100
PSH	City of San Buenaventura Housing Authority - Assisted Housing	z*City of San Buenaventura Housing Authority - VASH	N/A	Current	Voucher beds	127	N/A	51	127	40
PSH	Human Services Agency	Human Services Agency - PSH Silver Linings	N/A	Current	Voucher beds	22	N/A	2	22	9
PSH	Human Services Agency	Human Services Agency, Choices PSH	N/A	Current	Voucher beds	25	N/A	22	25	88
PSH	z*Area Housing Authority - VASH	z*Area Housing Authority - VASH	N/A	Current	Voucher beds	20	N/A	19	20	95
PSH	z*City of Oxnard Housing Authority	z*City of Oxnard Housing Authority - VASH	N/A	Current	Voucher beds	77	N/A	42	77	55
RRH	Human Services Agency	Human Services Agency, APS Home Safe RRH	N/A	Current	Other beds	2	N/A	2	2	100
RRH	Human Services Agency	Human Services Agency, Bringing Families Home RRH	N/A	Current	Other beds	24	N/A	24	24	100
RRH	Human Services Agency	Human Services Agency, HDAP RRH	N/A	Current	Other beds	38	N/A	38	38	100
RRH	Lutheran Social Services	Lutheran Social Services - H2H Rapid Re-housing	N/A	Current	Other beds	24	N/A	24	24	100

PROJECT TYPE	ORGANIZATION NAME	PROJECT NAME	TARGET POPULATION	INVENTORY TYPE	BED TYPE	YEAR- ROUND BEDS	TOTAL SEASONAL BEDS	PIT COUNT	TOTAL BEDS	UTILIZATION RATE %
RRH	Mercy House	Mercy House - HHAP RRP	N/A	Current	Other beds	2	N/A	2	2	100
RRH	Mercy House	Mercy House - Oxnard ESG RRP	N/A	Current	Other beds	7	N/A	7	7	100
RRH	Salvation Army	Salvation Army - CoC RRH	N/A	Current	Other beds	6	N/A	6	6	100
RRH	Salvation Army	Salvation Army - ESG Rapid Re-housing	N/A	Current	Other beds	23	N/A	23	23	100
RRH	Salvation Army	Salvation Army - ESG-CV State RRH	N/A	Current	Other beds	1	N/A	1	1	100
RRH	Salvation Army	Salvation Army - HHAP RRH	N/A	Current	Other beds	22	N/A	22	22	100
RRH	Salvation Army	Salvation Army - SSVF Rapid Re-Housing	N/A	Current	Other beds	12	N/A	12	12	100
RRH	Turning Point	Turning Point - H2H Rapid Re-housing	N/A	Current	Other beds	29	N/A	29	29	100
RRH	Turning Point	Turning Point - Rapid Re-housing Expansion	N/A	Current	Other beds	18	N/A	18	18	100
RRH	United Way of Ventura County	United Way of Ventura County - Landlord Engagement Program (LEP) - HESG	N/A	Current	Other beds	4	N/A	4	4	100
RRH	United Way of Ventura County	United Way of Ventura County - Landlord Engagement Program HHAP RRH	N/A	Current	Other beds	64	N/A	64	64	100
RRH	z*Coalition for Family Harmony	z* Coalition for Family Harmony - RRH	DV	Current	Other beds	57	N/A	57	57	100

PROJECT TYPE	ORGANIZATION NAME	PROJECT NAME	TARGET POPULATION	INVENTORY TYPE	BED TYPE	YEAR- ROUND BEDS	TOTAL SEASONAL BEDS	PIT COUNT	TOTAL BEDS	UTILIZATION RATE %
RRH	Human Services Agency	Human Services Agency, CHSP RRH	N/A	Current	Voucher beds	73	N/A	73	73	100
RRH	Human Services Agency	Human Services Agency, HPRP- BOS-RRH FY 22/23	N/A	Current	Voucher beds	13	N/A	13	13	100
RRH	Human Services Agency	Human Services Agency, HPRP- BOS-RRH FY 23/24	N/A	Current	Voucher beds	7	N/A	7	7	100
RRH	Human Services Agency	Human Services Agency, RRH Families	N/A	Current	Voucher beds	7	N/A	7	7	100
Note: Per I	HUD, DV providers are i	not included in the Util	ization Rate		Subtotal:	1,623	N/A	1,294	1,623	79
					Totals:	2,971	35	2,232	3,006	73

LEGEND

Not in HMIS

Domestic Violence Program

New Program 2024

In HMIS

Populations: DV - Domestic Violence, TAY - Transitional Age Youth (18-24),

N/A - Not applicable

Project Type: PSH - Permanent Supportive Housing, **OPH** - Other Permanent Housing,

RRH - Rapid Re-Housing



Projects Under Development

PROJECT TYPE	ORGANIZATION NAME	PROJECT NAME	TARGET POPULATION	INVENTORY TYPE	BED TYPE	YEAR- ROUND BEDS	TOTAL SEASONAL BEDS	TOTAL BEDS
ES	Hope of the Mission	Hope of the Mission- TO Navigation Center	N/A	Under development	Facility- based beds	30	0	30
ES	City of Oxnard	Casa de Carmen Shelter	N/A	Under development	Facility based-beds	110	0	110
OPH	City of San Buenaventura Housing Authority - Assisted Housing	City of San Buenaventura Housing Authority Community Services - Valentine Rd (OPH)	N/A	Under development	Facility- based beds	60	0	60
OPH	City of San Buenaventura Housing Authority - Assisted Housing	City of San Buenaventura Housing Authority- Westview Village Phase II	N/A	Under development	Facility- based beds	7	0	7
OPH	Mercy House	Mercy House - Casa Aliento OXHA MSV	N/A	Under development	Facility- based beds	19	0	19
OPH	Mercy House	Mercy House - Casa Aliento OXHA Non-MSV	N/A	Under development	Facility- based beds	21	0	21
PSH	Mercy House	Mercy House - Casa Aliento VCBH NPLH	N/A	Under development	Facility- based beds	29	0	29
OPH	Step Up	Step Up - PH	N/A	Under development	Facility- based beds	19	0	19
PSH	City of Oxnard	Casa de Carmen PSH	N/A	Under development	Facility based beds	55	0	55
PSH	City of San Buenaventura Housing Authority - Assisted Housing	City of San Buenaventura Housing Authority Community Services - Valentine Rd (PSH)	N/A	Under development	Facility- based beds	34	0	34
OPH	Many Mansions	Many Mansions Rancho Sierra (CoC)	N/A	Under development	Facility- based beds	24	0	24
PSH	Many Mansions	Many Mansions, Central Terrace (CoC)	N/A	Under development	Facility- based beds	35	0	35
OPH	Many Mansions	Many Mansions, Central Terrace (Non CoC)	N/A	Under development	Facility- based beds	51	0	51
OPH	Many Mansions	Rancho Sierra (Non CoC)	N/A	Under development	Facility- based beds	25	0	25
PSH	Step Up	Step Up - PSH	N/A	Under development	Facility- based beds	58	0	58
PSH	US Vets	US Vets - Ventura Springs	N/A	Under development	Facility- based beds	54	0	54
RRH	Ventura County Behavioral Health	Ventura County Behavioral Health- BHBH Rapid Rehousing	N/A	Under development	Facility- based beds	40	0	40
TH	Casa Pacifica Centers for Children and Families	Casa Pacifica - Stepping Stones Youth TH	TAY	Under development	Facility- based beds	10	0	10
TH	Mesa	Mesa - Transitional (Ojai)	TAY	Under development	Facility- based beds	12	0	12
RRH	Ventura County Behavioral Health	Ventura County Behavioral Health - BHBH Interim Scattered Site Family Rental Assistance	N/A	Under development	Other beds	15	0	15
ES	Ventura County Behavioral Health	Ventura County Behavioral Health - BHBH Motel	N/A	Under development	Voucher beds	60	0	60
						To	otal Projects:	21
Note: Proje	ects under development are s	scheduled to open in 2024 and are n	ot included in Pl	T/HIC data.	Totals:	609	0	609



ACKNOWLEDGEMENTS



The County of Ventura and Ventura County Continuum of Care would like to thank the 450 volunteers and organizations that contributed to the success of the 2024 Homeless Count. The collaboration and efforts of our community volunteers, community groups, faith- and community-based organizations, county departments, city representatives and staff, homeless service providers, law enforcement and elected officials is greatly appreciated, as this comprehensive data is critical to effectively plan and provide resources to the most vulnerable populations in our community.



Summer Ward, County of Ventura Ventura County Sheriff's Department (VCSD)

Fillmore

Christina Villasenor, City of Fillmore Ventura County Sheriff's Department (VCSD)

Moorpark

Morgan Saveliff, County of Ventura Ventura County Sheriff's Department (VCSD)

Ojai

Whitney Nunes, Help of Ojai Ventura County Sheriff's Department (VCSD)

Oxnard

Michael Skinner, City of Oxnard Oxnard Police Department

Port Hueneme

Javier Villa-Solis, County of Ventura Port Hueneme Police Department

Santa Paula

Sabriana Maruffo, SPIRIT of Santa Paula Santa Paula Police Department

Simi Valley

Cynthia McCullough, City of Simi Valley Mara Malch, City of Simi Valley Simi Valley Police Department





ACKNOWLEDGEMENTS







Thousand Oaks

Rick Schroeder, Many Mansions Hannah Blitstein, Many Mansions Ventura County Sheriff's Department (VCSD)

Ventura

Leona Rollins, City of Ventura Ventura Police Department

Other Key Partners

Food Share of Ventura County Gold Coast Veterans Foundation Harbor House Interface Children and Family Services **Lutheran Social Services** Many Mansions Mercy House National Health Foundation Pacific Clinics TAY Tunnel **Project Understanding** Salvation Army Samaritan Center SPIRIT of Santa Paula **Turning Point Foundation** United Way of Ventura County Ventura County Area Agency on Aging Ventura County Behavioral Health Ventura County Community Foundation Ventura County Health Care Agency Ventura County Human Services Agency Ventura County Office of Education Ventura County Rescue Mission

Ventura County Sheriff's Department (VCSD)

The Ventura County Continuum of Care would also like to thank Dr. Joe Colletti and the Urban Initiatives staff for their expertise in the 2024 Homeless Count planning, coordination, data analysis and assistance in preparing this report. Urban Initiatives (urban-initiatives.org/) is a community-based non-profit research organization that has extensive experience conducting Point-In-Time counts throughout Southern California.